# 2020

### **REPORT AND ACCOUNTS**





### **ToaRe** Mission Statement

### **Providing Peace of Mind**

### Toa Re aims to realize its mission by

working with society and applying the principles of fairness and integrity to all aspects of our business

offering long-term, solid support to our clients by supplying reinsurance products and services that enable them to maintain stable operations

striving to further the interests of our shareholders and keeping them fully informed at all times

respecting the creativity of our employees and valuing their contributions

conserving the environment and contributing to the community

### Profile

The Toa Reinsurance Company, Limited (Toa Re), was established in 1940. With the reinsurance market evolving and clients' needs expanding, we have recognized the importance of being able to provide a diverse line of life and non-life reinsurance products to lead the market as Japan's primary professional reinsurer. Toa Re is based in Tokyo with subsidiaries in New Jersey (U.S.A.), Zürich (Switzerland) and London (U.K.). Increasing demand for reinsurance products in Asian countries prompted us to expand our operations in those regions and establish branch offices in Singapore, Kuala Lumpur and Hong Kong.

In acknowledgment of Toa Re's outstanding financial profile, credit rating agencies, Standard & Poor's Financial Services LLC, A.M. Best Company, Inc. and Japan Credit Rating Agency, Ltd., have assigned Toa Re ratings of A+, A and AA+, respectively. As of 31st March 2020, the Toa Re Group boasted total assets of ¥711.6 billion. Net premiums written during the fiscal year ended 31st March 2020, totaled ¥270.2 billion.

### Contents

Message from the President · · · · · · · · · · · · · · · · · · ·	····> 2
Consolidated Financial Highlights · · · · · · · · · · · · · · · · · · ·	····> 4
Non-Consolidated Financial Highlights · · · · · · · · · · · · · · · · · · ·	>5
Corporate History · · · · · · · · · · · · · · · · · · ·	>6
Worldwide Network · · · · · · · · · · · · · · · · · · ·	····> 7
Toa Re America · · · · · · · · · · · · · · · · · · ·	>8
Toa Re Europe · · · · · · · · · · · · · · · · · · ·	> 9
Basic Policy on Internal Controls · · · · · · · · · · · · · · · · · · ·	·· <b>&gt;</b> 10
Corporate Governance Structure · · · · · · · · · · · · · · · · · · ·	·· <b>&gt;</b> 13
Risk Management · · · · · · · · · · · · · · · · · · ·	·· <b>&gt;</b> 14
Compliance Structure······	·· <b>&gt;</b> 16
Inspection and Audit Structure · · · · · · · · · · · · · · · · · · ·	·· <b>&gt;</b> 18
Declaration of Protection of Personal Data·····	·· <b>&gt;</b> 18
Corporate Social Responsibility (CSR) · · · · · · · · · · · · · · · · · · ·	·· <b>&gt;</b> 22
Review of Operations · · · · · · · · · · · · · · · · · · ·	> 26
Consolidated Summary of Underwriting · · · · · · · · · · · · · · · · · · ·	·· <b>&gt;</b> 27
Consolidated Summary of Investments·····	·· <b>&gt;</b> 28
Consolidated Financial Statements · · · · · · · · · · · · · · · · · · ·	> 29
Organization · · · · · · · · · · · · · · · · · · ·	> 56
Board of Directors / Corporate Data · · · · · · · · · · · · · · · · · ·	> 57

#### Notes:

# Message from the President

### **Operating Environment**

During fiscal 2019, the year ended 31st March, 2020, despite a moderate recovery trend in the first half, uncertainties concerning the world economy surged toward the end of the fiscal year, affected by the spread of COVID-19.

In Japan, significant impacts on inbound demand, exports and production, and personal consumption became evident once the spread of COVID-19 gained traction, posing a challenge to the Japanese economy.

In the reinsurance industry, whereas the trend toward softening of reinsurance premium rates and conditions has continued in recent years, reinsurance premium rates showed an upward trend for lines of business for which large amounts of reinsurance claims were paid, such as for contracts covering large-scale natural disasters, which are occurring frequently in Japan and overseas.

Going forward, it will be necessary to respond appropriately to various impacts of the spread of the infectious disease on the reinsurance business. We also need to prevail in fierce competition to win contracts amid changes in the business environment, such as the frequent occurrence of natural disasters and the increasing complexity of risks. We forecast that the business environment will remain challenging.



## **Strategic Vision for Future Growth of the Toa Re Group "Mission 2020"**

In accordance with the "Mission 2020" medium-term management plan, the Group will provide clients with higher quality reinsurance solutions and value-added services while further strengthening the management foundation to deal with future issues, in order to achieve sustainable growth.

Everyone at the Toa Re Group will do their utmost so that the Group can fulfill its mission as a reinsurance company "Providing Peace of Mind", as articulated in the Toa Re Mission Statement.

M. Mate

Masaaki Matsunaga President and Chief Executive

### Medium-Term Management Plan "Mission 2020"

The Toa Re Group launched the "Mission 2020" medium-term management plan in April 2018, which covers three years from fiscal 2018. In "Mission 2020", we articulated our medium- to long-term vision and set clear

numerical targets and goals for enhancement of the management foundation for the Group as a whole. We will implement various measures to realize the vision and achieve the targets.

#### **Overview of Mission 2020**

#### Mission 2020 - Embracing the new era with an ingenious spirit

#### Medium- to Long-term Vision

#### **Corporate Vision**

A reinsurance group that keeps being selected by clients across the world and that is developing together with them by providing optimal solutions

#### Strategic Policies

- Stabilize profit and realize further growth
- Enhance management foundation for sustainable growth

#### **Group Numerical Targets**

Soundness: Secure capital level consistent

with a rating of "AA" or higher

Profitability: 5.5% adjusted ROE (3-year

average)

**Growth:** 2.5% annual increase for net

premiums written (3-year average)

#### Targets for Enhancement of Management Foundation

• Promote enhancement measures in ERM, Human Resources/E&I, ICT/Operational Processes, and CSR based on the business environment, medium-to long-term tasks, etc.

Adjusted ROE : (Net income + Provision for catastrophe loss reserves + Provision for contingency reserves + Provision for price (after-tax basis) fluctuation reserves - Gains on sale of securities + Losses on sale of securities) / (Net assets + Catastrophe loss

reserves + Contingency reserves + Price fluctuation reserves)

ERM : Enterprise Risk Management E&I : Expertise and Intelligence

ICT : Information and Communication Technology

CSR : Corporate Social Responsibility

### **Medium- to Long-term Vision**

Toa Re's corporate vision is to become "A reinsurance group that keeps being selected by clients across the world and that is developing together with them by providing optimal solutions". In the changing business environment, placing greater emphasis than ever on meeting clients' reinsurance needs by adopting the clients' viewpoint, we intend to promote business from a global perspective, in order to achieve sustainable growth in a challenging business environment.

### **Group Numerical Targets**

With "Mission 2020", the priority is to secure superior financial soundness as a basis for stable profit and we seek growth on that structure. According to this policy, we have set cumulative targets for the Group as a whole

for three years in terms of soundness, profitability, and growth. The numerical targets are indicated in the figure titled "Overview of Mission 2020". Specific strategies and measures will be formulated and implemented for each business category.

### Targets for Enhancement of Management Foundation

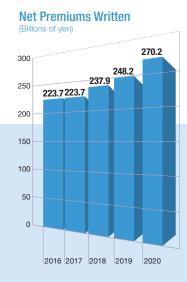
In view of the business environment and medium- to long-term tasks, we selected four priority areas—"ERM", "Human Resources/E&I", "ICT/Operational Processes", and "CSR"—and intend to enhance the foundation of each of them. In order to thoroughly promote the initiatives, we will formulate and implement concrete action plans in each category based on the enhancement policies described below.

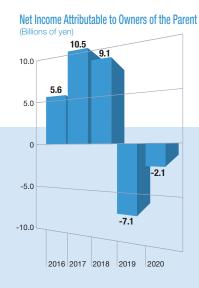
Foundation	Enhancement Policy
ERM	Further evolution of ERM management from both profitability and soundness perspectives
Human Resources/E&I	Development and securement of human resources for steady achievement of sustainable growth
ICT/Operational Processes	Greater operation sophistication through ICT foundation building, etc.
CSR	Further nurturing and spreading of a corporate culture which will enable sustainable growth

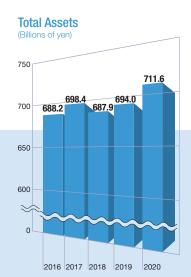
### **Consolidated Financial Highlights**

The Toa Reinsurance Company, Limited and Subsidiaries For the years ended 31st March

			Millions of yen			Thousar U.S. do	
	2020	2019	2018	2017	2016	202	20
For the fiscal year							
Ordinary income	¥ 297,757	¥ 266,625	¥ 254,934	¥ 251,462	¥ 245,114	\$2,735	,982
Net premiums written	270,252	248,288	237,911	223,749	223,786	2,483	,249
Ordinary profit (loss)	88	(7,390)	9,857	14,022	9,655		808
Net income (loss) attributable to owners of the parent	(2,141)	(7,150)	9,191	10,512	5,674	(19	,672)
At fiscal year-end							
Total net assets	167,141	179,944	200,550	191,907	180,826	1,535	,798
Total assets	711,690	694,088	687,950	698,418	688,242	6,539	,465
			Yen			U.S. d	ollars
Per share data							
Net assets	¥1,826.00	¥1,990.80	¥2,231.40	¥2,023.57	¥1,943.90	\$ 16	5.778
Net income (loss)	(23.57)	(79.45)	99.86	112.42	61.07	(0	).217)
			Percent				
Key ratios							
Capital ratio	23.49%	25.93%	29.15%	27.48%	26.27%		
Return on equity (ROE) ratio	-1.23	-3.76	4.68	5.64	2.99		



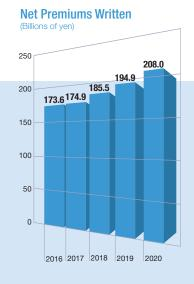


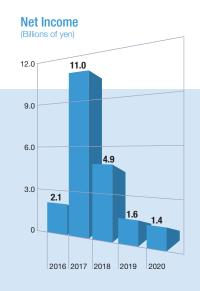


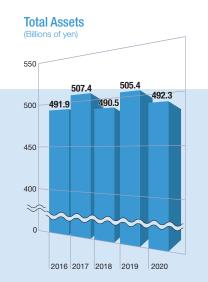
### Non-Consolidated Financial Highlights

The Toa Reinsurance Company, Limited For the years ended 31st March

			Millions of yen			Thousands o U.S. dollars
	2020	2019	2018	2017	2016	2020
For the fiscal year						
Net premiums written	¥ 208,029	¥ 194,952	¥ 185,570	¥ 174,970	¥ 173,632	\$1,911,504
Underwriting profit (loss)	(4,320)	(1,215)	(1,372)	3,770	(8,246)	(39,694
Interest and dividends income	6,651	6,475	7,065	11,662	13,722	61,113
Ordinary profit	4,486	4,088	5,115	13,115	3,275	41,220
Net income	1,466	1,686	4,987	11,066	2,191	13,470
At fiscal year-end						
Invested assets	391,349	394,844	409,575	432,692	417,201	3,595,966
Total assets	492,360	505,486	490,545	507,469	491,993	4,524,120
Underwriting reserves	218,595	214,616	215,553	202,024	192,376	2,008,591
Capital stock	5,000	5,000	5,000	5,000	5,000	45,943
Total net assets	114,462	127,584	128,929	127,127	109,673	1,051,750
			Yen			U.S. dollars
Per share data						
Net assets	¥1,250.49	¥1,411.52	¥1,434.52	¥1,340.50	¥1,179.01	\$ 11.490
Declared dividends	12.50	12.50	12.50	11.00	10.00	0.115
Net income	16.14	18.74	54.19	118.34	23.59	0.148
			Percent			
Key ratios						
Net loss ratio	<b>72.15</b> %	73.77%	70.64%	74.05%	70.60%	
Net expense ratio	24.80	25.22	24.76	24.86	23.71	
Return on investment	1.89	1.88	2.05	3.26	4.01	
Capital ratio	23.25	25.24	26.28	25.05	22.29	
Return on equity (ROE) ratio	1.21	1.32	3.90	9.35	1.87	
Payout ratio	77.45	66.70	23.07	9.30	42.39	







### Corporate History

	1940	10	Established as The Toa Fire and Marine Reinsurance Company, Limited.	
			(Head office at 6-1, Marunouchi 1-chome, Kojimachi-ku, Tokyo-shi, capitalized at ¥50 million)	
	1945	4	Ceased business as a reinsurance company due to the establishment of a government reinsurance	* *
		5	Became a direct insurance company, changing name to The Toa Fire and Marine Insurance Comp	any, Limited.
		6	Started direct insurance business at branches in Tianjin and Shanghai.	
	1947	4	Re-established as a reinsurance company.	
	1948	2	Changed name back to The Toa Fire and Marine Reinsurance Company, Limited.	
	1952	4	Started to transact overseas reinsurance business.	
	1962	10	Completed construction of the head office building at Surugadai.	
			(6-5, Kanda-Surugadai 3-chome, Chiyoda-ku, Tokyo (present location))	
	1975	4	Opened representative office in London.	0 1
	1979	4	Opened representative office in Hong Kong.	199 0 111
		7	Held the 1st Reinsurance Seminar of Toa for Asian non-life insurance clients (RST).	THE PIP.
		12	Established The Toa-Re Insurance Company (U.K.) Limited.	
			(Started operation on January 1, 1980.)	1941: Head offic
	1982	4	Opened representative office in New York.	
		10	Established The Toa-Re Insurance Company of America.	
	4000		(Consolidated subsidiary, Started operation on January 1, 1983.)	The state of the s
	1989	7	Held the 1st Seminar of Toa Elementary Program for direct non-life insurance clients in Japan	555500 15 80
	1007		(STEP).	
	1997	2	Obtained approval to begin offering life reinsurance products.  Announced ToaRe Mission Statement.	
		4	Opened branch office in Singapore.	- CONTRACTOR OF THE CONTRACTOR
		9	Received the 1st Asia Insurance Industry Awards "Reinsurance Company of the Year."	1000 Nambas
		10	Acquired all outstanding stock in M&G Re America and merged it with The Toa-Re Insurance	1962: New head site of the preser
		12	Company of America and changed name to The Toa Reinsurance Company of America (TRA).	
	1998	3	Obtained additional approval to offer a complete range of life reinsurance products.	
	1999	1	Opened branch office in Kuala Lumpur.	Christian.
	1000	4	Changed name to The Toa Reinsurance Company, Limited.	
		6	Opened branch office in Hong Kong.	
	2000	7	Obtained approval to handle non-life co-operative reinsurance.	
	2000	11	Opened representative office in Taipei.	The Toa Reinsura
	2002	1	Established The Toa 21st Century Reinsurance Company Ltd (TRE).	
			(Consolidated subsidiary, Started operation on April 1, 2002.)	
		4	Obtained approval to handle life co-operative reinsurance.	
	2003	3	Sold The Toa-Re Insurance Company (U.K.) Ltd.	
	2008	8	Entered into a basic agreement for business cooperation with Korean Re.	
		8	Held the 1st Seminar of Toa Elementary Program for direct life insurance clients in Japan	
			(STEP LIFE).	
		9	Entered into a basic agreement for business cooperation with Secura of Belgium.	
		10	Held the 1st Reinsurance Seminar of Toa for Asian life insurance clients (RST LIFE).	
	2009	9	Became a member of the Global Reinsurance Forum.	
		10	Entered into a basic agreement for business cooperation with China Reinsurance Group.	
	2013	6	Entered into a basic agreement for business cooperation with Marein of Indonesia.	
	2017	11	Obtained approval from Lloyd's to establish a SPA (Toa Re Special Purpose Arrangement 6132).	The present hea
	2018	7	Acquired Barbican Corporate Member (No.4) Limited which accepts insurance business through S	SPA, from Barbican I
-1			and changed name to Toa Re Cornorate Member Limited (TRCM) (Consolidated subsidiary)	





ad office opened (at the ent head office)



rance Co. of America



ad office

Holdings (UK) Limited, and changed name to Toa Re Corporate Member Limited (TRCM) (Consolidated subsidiary).

### **Worldwide Network**



### **Branches**

#### **Singapore**

50 Raffles Place #26-01, Singapore Land Tower, Singapore 048623

Telephone: +65-6220-0123 Facsimile: +65-6222-5383

#### **Kuala Lumpur**

28th Floor, UBN Tower, 10 Jalan P. Ramlee, 50250 Kuala Lumpur, Malaysia

Telephone: +60-3-2732-5911 Facsimile: +60-3-2732-5915

#### **Hong Kong**

Room 801, 8th Floor, Tower 1, Admiralty Centre, 18 Harcourt Road, Hong Kong

Telephone: +852-2865-7581 Facsimile: +852-2865-2252

#### **Subsidiaries**

### U.S.A.

The Toa Reinsurance Co. of America

177 Madison Avenue, P.O. Box 1930, Morristown, NJ 07962-1930, U.S.A.

Telephone: +1-973-898-9480 Facsimile: +1-973-898-9495

The Toa Reinsurance Co. of America (Agricultural Office)

18301 Von Karman Avenue, Suite 400, Irvine, CA 92612, U.S.A.

Telephone: +1-949-474-1420 Facsimile: +1-949-474-1612

#### Canada

The Toa Reinsurance Co. of America (Toronto branch)

55 University Avenue, P.O. Box 53, Suite 1700, Toronto, Ontario, M5J 2H7, Canada

Telephone: +1-416-366-5888 Facsimile: +1-416-366-7444

#### **Switzerland**

The Toa 21st Century Reinsurance Co. Ltd. (Toa Re Europe)

Kreuzplatz 16, 8008 Zürich, Zürich, Schweiz

#### U.K.

Toa Re Corporate Member Limited

33 Gracechurch Street, London, EC3V 0BT, U.K.

Telephone: +44-20-7082-2591

### **Representative Offices**

#### U.K.

3rd Floor, 33 Gracechurch Street, London, EC3V 0BT, U.K.

Telephone: +44-20-7082-2591

#### U.S.A.

177 Madison Avenue, P.O. Box 1930, Morristown, NJ 07962-1930, U.S.A.

Telephone: +1-973-898-9816 Facsimile: +1-973-539-2483

### Taiwan

4F-2, No.128, Section 3, Min Sheng East Road, Taipei 10596, Taiwan, R.O.C.

Telephone: +886-2-2715-1015 Facsimile: +886-2-2715-1628

### **Toa Re America**



### 2019 Results and 2020 Forecast

COVID-19 has devastated the U.S. economy. Real GDP grew 2.3% in 2019, but decreased at an annualized rate of 5.0% in the first quarter of 2020. The U.S. unemployment rate rose to 13.3% in May 2020 from just 3.5% in February 2020. Under employment rate was 21.2% in May 2020. As of May 2020 the Consumer Price Index (for all items including food and energy) increased 0.1% over the last twelve months, driven lower by an 18.9% decrease in energy prices.

A.M. Best Co. estimates that net written premium for the U.S. property and casualty industry increased 4.2% in 2019, the tenth consecutive year of growth for the industry. During 2019 policyholders' surplus increased 12.1% (8.7% increase from net income plus 7.8% from unrealized capital gains plus 0.8% from contributed capital less 4.2% from shareholder dividends and less 1.0% from other changes). The estimated combined ratio was 98.2%, and current accident year catastrophe losses contributed 4.4 points to the combined ratio, about 0.8 points better than the previous six year average. After adjusting for favorable loss development from prior years, the 2019 accident year combined ratio was 99.6%.

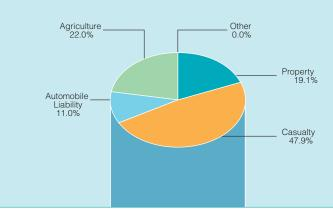
North America non-life reinsurance renewal rate activity began strengthening mid-year 2019 and has continued to show improvement through April 1, 2020. On May 18, 2020 Standard & Poor's revised its outlook for the global reinsurance industry to negative because of COVID-19 related losses and lower investment returns. A.M. Best has a stable outlook for the global reinsurance industry.

Toa Re America's 2019 gross premiums written increased 6.5% from 2018; up 6.7% excluding the impact of foreign exchange. Toa Re America had a GAAP combined ratio of 119.7% for 2019. The GAAP combined ratio excluding the impact of foreign exchange was 119.7%. Non-catastrophe loss development from accident years 2018 and prior contributed 13.7 points to the combined ratio. Property catastrophe activity had a 0.1 point impact on the combined ratio. U.S. GAAP net income was \$23.7 million and net cash flow from operations was \$31.9 million for 2019. For the year, the market value of Toa Re America's cash and invested assets increased by \$214.8 million or 13.9%. Toa Re America's bond portfolio (83.6% of invested assets) had an overall gross return of 10.06% while equities had a gross return of 30.98% for 2019. Shareholders' equity increased \$64.3 million, or 10.4%, to \$682.9 million during 2019, as net income was augmented by unrealized gains on the bond portfolio.

Toa Re America's strategy is to support regional and specialty clients. The Company's Agricultural Reinsurance division is prudently exploring opportunities in Asia, South America and Europe. Conservative risk management will continue to limit the Company's exposure to natural catastrophes thereby reducing the volatility of underwriting results.

Toa Re America's forecast for 2020 anticipates that gross written premium will decrease about 2.2% as re-underwriting accounts offsets rate increases. The Toa Re America team has built an exceptional franchise in North America and is firmly positioned to offer significant and stable capacity and mutually beneficial reinsurance solutions to our clients.

#### **Gross Premiums by Class**



#### **Financial Highlights**

	U.S. GAAP Thousands of U.S. dollars					
Years ended 31st December	2019	2018	Percentage Change			
Summary of Operations Gross Premiums Written Net Premiums Written Pre-Tax Net Income (Loss) After-Tax Net Income (Loss)	\$ 510,241 476,751 33,321 23,716	\$ 478,911 440,231 (35,106) (24,202)	6.5% 8.3 —			
Balance Sheets Total Assets Total Liabilities Total Stockholders' Equity	2,137,081 1,454,146 682,935	1,904,050 1,285,421 618,629	12.2 13.1 10.4			
Cash Flows Net Cash from Operations	31,949	13,168	142.6			

### Toa Re Europe

### 2019 Results and 2020 Forecast

The main economy in focus of Toa Re Europe is the European Union which has grown at 1.5% real GDP in 2019. Due to the ongoing COVID-19 situation the EU economy is expected to contract quite significantly in 2020, according to the spring economic forecast prepared by the European Commission, this could be in the vicinity of -7.4% real GDP change as compared to 2019. Unemployment rate reached 6.7% in 2019 and is expected to grow further in 2020. Inflation remains quite low at 1.4% in 2019 and is expected to lower to ca. 0.6% in 2020.

The European P&C markets remain relatively stable despite the impact of the Coronavirus crisis on insurance results and asset management performance. Consolidation might slow down without being halted with larger players cautiously increasing their presence in all core markets. Some deals have been stopped by the crisis (e.g. Covea/Partner Re). Direct and digital players might gain market share in the current situation.

Premium estimate will reduce for all main markets as a result of the economic situation. COVID-19 related claims will emerge through the next quarters but will be only partially balanced by reduced frequencies in non-affected lines (e.g. Motor).

The market remains competitive but has stabilized in the last 12 months. Loss-free program renew unchanged or with small increases. Loss-affected programs will see material increases.

Mid-term we expect further positive market movements as the full effect of COVID-19 filters through the retrocession and international cat markets and will tighten up available capacity.

The introduction of COVID-19 and pandemic exclusions has become a solid market standard in the few mid-year renewals.

Toa Re Europe's 2019 gross premiums written increased by 194.2% from 2018. This is mainly due to the activation

of the Swiss based legal entity to underwrite third party business. Total gross written premium amounted to 110.3 million CHF of which third party business was 58.4 million CHF and internal group reinsurance was 51.9 million CHF. Toa Re Europe had a GAAP combined ratio of 170.9% for 2019. For third party business this equaled to 88.6%, while for the internal group business it was 216.4%. The majority of the impact on the combined ratio came from the natural catastrophe activity of the internal group business (i.e. typhoon losses in Japan).

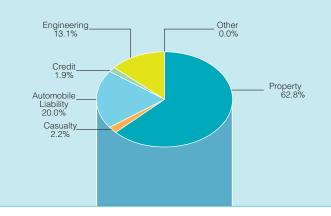
GAAP net loss was (46.1) million CHF for 2019. For the year, the market value of Toa Re Europe's cash and invested assets increased by 7.7 million CHF or 1.8%. Toa Re Europe's bond portfolio (100.0% of invested assets) had an overall gross return of 1.3% for 2019. Shareholders' equity decreased 44.4 million CHF (13.6%) to 282.7 million CHF during 2019.

The Toa 21st Century (TTFC) is a fully owned subsidiary of The Toa Reinsurance Company Ltd. (Toa Re). It provides reinsurance protection for all lines of business to its parent company and since 2018 also to third-party clients with a primary focus on the EMEA region and global specialties (e.g. Engineering) as approved by the TTFC board and allowed by TTFC's insurance license. TTFC's strategic objectives are:

- To optimize value to the group and clients by writing third-party business (TPB) in the EMEA region and selected specialty business with worldwide focus. The business unit providing reinsurance to third-party is labelled and marketed as Toa Re Europe (TRE).
- To act as a central risk mutualization tool, i.e. write Internal Group Reinsurance (IGR) business.

Toa Re Europe's forecast for 2020 anticipates that gross written premium of third party business will continue increasing according to the business plan, the gross written premium of the internal group reinsurance premium is expected to decrease. Underwriting is expected to be profitable. The Toa Re Europe team will continue to build the franchise in the EMEA region and expand its business and client base.

#### **Gross Premiums by Class**



### **Financial Highlights**

	U.S. GAAP Thousands of CHF					
Years ended 31st December	2019	2018	Percentage Change			
Summary of Operations Gross Premiums Written Net Premiums Written Pre-Tax Net Income (Loss) After-Tax Net Income (Loss)	110,331 107,496 (56,697) (46,199)	37,496 37,493 (66,081) (54,712)	194.2% 186.7 14.2 15.6			
Balance Sheets Total Assets Total Liabilities Total Stockholders' Equity	506,540 223,834 282,706	455,348 128,252 327,095	11.2 74.5 (13.6)			
Cash Flows Net Cash from Operations	5,893	9,497	(37.9)			

### **Basic Policy on Internal Controls**

The Company shall establish systems to ensure appropriateness of the operations ("internal control") of the Company and its subsidiaries ("the Group"), as described below, in accordance with the Companies Act and the Ordinance for Enforcement of the Companies Act.

# 1. System for ensuring compliance of execution of duties by directors and employees with laws and regulations and the Company's Articles of Incorporation

- (1) The Company shall establish basic compliance policies, action guidelines and compliance rules through the board of directors as the basis for systems ensuring legal compliance in accordance with Toa Re's mission of "Providing Peace of Mind."
- (2) The Company shall establish the Compliance Committee chaired by the president and composed of committee members, including an external lawyer. In addition, the Company shall appoint department managers as compliance officers and establish the Compliance Steering Committee composed of such officers. The Compliance Committee shall be responsible for corporate-wide promotion of compliance and formulation of measures for ensuring effectiveness of compliance systems, and the Compliance Steering Committee shall be responsible for promotion and implementation of compliance.
- (3) The Company shall establish the Internal Audit Department independent of organizations subject to internal audit and shall establish the Compliance Department as an organization responsible for supervising compliance.
- (4) In the event that officer or employee of the Company detects inappropriate conduct, he/she shall follow the prescribed reporting procedures based on the compliance rules. Moreover, the Company shall establish a contact to consult and report any breach of laws and regulations in accordance with the Whistleblowing Rules.
- (5) The Company shall, through the board of directors, formulate a compliance program, which is an annual action program concerning compliance, and shall execute compliance education and other compliance activities in accordance with such program.
- (6) In the event that any breach of laws and regulations and/or the Articles of Incorporation, significant unjustifiable conduct, or any matter that may cause significant damage to the Company is detected concerning the Group's operations, the directors and the chief audit executive of the Company shall report such fact to the Audit & Supervisory Board Members. When an Audit & Supervisory Board Member receives a report of such fact or detects such fact by himself/ herself, he/she shall report to the Audit & Supervisory Board, and, after consultation, report to the board of directors or provide proposals, advice or recommendations to directors for remediation, as necessary. The board of directors or the director in question shall report back to the Audit & Supervisory Board Members on progress in addressing the matter cited by the Audit & Supervisory Board Members.

(7) The Company shall firmly and systematically deal with antisocial forces that are a threat to public order and security in cooperation with lawyers, law enforcement agencies, and other relevant institutions. The Company shall have no relationship and no transactions (including those through affiliates) with any antisocial force and shall not engage in any surreptitious deal therewith or provision of funds thereto.

# 2. System governing the storage and management of information relating to the execution of duties by directors

The Company shall retain and store the information relating to the execution of duties by directors, either in writing or in electromagnetic record, in accordance with the document management rules determined by the board of directors. Directors and the Audit & Supervisory Board Members shall have access to these documents whenever they so desire.

### 3. Rules and other systems governing management of risk of losses

- (1) The Company shall establish ERM Rules in order to appropriately manage risk associated with the Group's business operation.
- (2) In accordance with the rules mentioned in the preceding paragraph, the Company shall put in place a structure for implementation of appropriate risk management of the entire Group, including establishment of a department for integrated risk management and departments responsible for individual risk categories and determining of necessary procedures. The Management Planning Department shall report the situation regarding risk and risk management of the entire Group to the board of directors.
- (3) The Internal Audit Department of the Company shall formulate the internal audit plan in accordance with the internal audit charter and perform internal audits concerning the situation of risk management in each risk control department. An officer responsible for the Internal Audit Department shall report the results of internal audits to the executive management committee and to the board of directors.

### 4. System for ensuring efficient execution of duties by directors

- (1) As the basis for the system for ensuring efficient execution of duties by directors, the Company shall hold meetings of the board of directors periodically in accordance with the regulations of the board of directors and, as necessary, extraordinarily.
- (2) Regarding significant matters concerning management policies and management strategies, the

Company shall discuss them at the executive management committee, which meets periodically in accordance with the executive management committee rules, and a decision on such matters shall be made by the board of directors, reflecting the deliberation at the executive management committee.

- (3) The Company shall, through the board of directors, decide persons in charge of execution of operations and their responsibilities to be specified in the internal rules.
- (4) The Company shall formulate a corporate business plan to be shared by directors and employees in accordance with the above-mentioned decision-making structure and communicate it to all officers and employees by means of internal management meetings held semiannually, etc.
- (5) The Company shall, through the board of directors, periodically review the results of each department's activities for achievement of targets in accordance with the business plan described in the preceding paragraph and shall establish a system that contributes to enhancement of operating efficiency throughout the Company by promoting continuous improvement, including utilization of IT contributing to enhancement of operating efficiency, and removal or reduction of factors impeding efficiency enhancement.

### 5. System for ensuring the appropriateness of operations throughout the Group

- (1) The Company shall appoint officers responsible for business segments of the Group, who will have authority and responsibility for establishing systems for ensuring the appropriateness of operations, including the compliance structure. Such officers shall report to the board of directors periodically concerning the situation regarding operation of each segment and the status of risk management.
- (2) The Company shall have its subsidiaries report their business result, financial conditions, and other important information to the Company periodically, depending on the size and the importance of the subsidiary to the Group, in accordance with the internal rules and guidelines, etc.
- (3) The Company shall have its subsidiaries report matters discussed at their important meetings to the Company, depending on the size and the importance of the subsidiary to the Group.
- (4) The Company shall formulate the entire Group's midterm business plan based on the size and the importance of the subsidiaries to the Group. In addition, the Company shall determine the Group's priority management objectives and business plans, etc. for each business year and share them with the subsidiaries. The Company shall, through the board of directors, periodically review the results of activities for achievement of those objectives and plans, etc.
- (5) In case of a compliance violation at any of its subsidiaries, the Company shall have such subsidiary report on such violation to the Company.

(6) To ensure the appropriateness of operations of the subsidiaries, the Company shall have the relevant organizations at the head office execute ongoing management concerning operations of the subsidiaries and shall conduct internal audits of the subsidiaries depending on the size and the importance of the subsidiary to the Group.

### 6. System for ensuring the reliability of the financial reporting

The Company shall establish a system necessary for ensuring the appropriateness and reliability of the financial reporting of the entire Group in accordance with the rule of internal control over financial reporting.

- 7. Matters concerning employees who provide assistance to the Audit & Supervisory Board Members and the independence of such employees from directors
- (1) In the case where an Audit & Supervisory Board Member requests to appoint employees which provide assistance to them, the Company shall appoint such employees and obtain consent from the Audit & Supervisory Board Member. When such employees perform operations of the Audit & Supervisory Board, they shall follow instructions and orders from the Audit & Supervisory Board Members. Regarding such instructions and orders, the employees shall not be subject to instructions and orders from the board of directors or directors, etc.
- (2) In making decisions on personnel transfers and evaluations, and disciplinary action, etc. concerning such employees, the Company shall obtain consent from the full-time Audit & Supervisory Board Members.

# 8. System for reporting to the Audit & Supervisory Board Members applicable to directors

- System for reporting to the Audit & Supervisory Board Members applicable to directors and employees of the Company
  - a. In the event that any breach of laws or regulations and/or the Articles of Incorporation, significant unjustifiable conduct, or any matter that may cause significant damage to the Company is detected concerning the Group's operations, our directors shall report such fact to the Audit & Supervisory Board Members.
  - b. The Audit & Supervisory Board Members of the Company shall have access to major managerial decision documents, reports and other significant documents concerning execution of operations and shall have the right to request directors or other personnel to provide a report and/or explanation, as necessary.
  - c. The Internal Audit Department of the Company shall refer the internal audit plan, reports on the

results of internal audits, and other documentation to the Audit & Supervisory Board Members in accordance with the internal audit charter. In addition, the Internal Audit Department shall cooperate with the Audit & Supervisory Board Members through those activities.

- (2) System for reporting to the Company's Audit & Supervisory Board Members applicable to directors, auditors, and employees who execute operations of the subsidiaries, and those who received report from them
  - a. The Group's officers and employees shall make a report in a prompt and appropriate manner when they are required by the Audit & Supervisory Board Members of the Company to report on matters concerning the execution of operations.
  - b. In the event that an officer or an employee of the Group detects any matter that may cause significant damage to the Company or its subsidiaries, such as breach of laws and regulations, he/she shall promptly perform the prescribed reporting procedures in accordance with the related rules and shall report to the Audit & Supervisory Board Members of the Company under the prescribed system.
  - c. The Internal Audit Department, the Compliance Department, and the department for risk management of the subsidiaries, etc. of the Company shall report the status of internal audits, compliance, and risk management, etc. of the Group to the Audit & Supervisory Board Members of the Company in a timely manner.
  - d. The department for management of whistle-blowing shall report the status of whistle-blowing from officers and employees of the Group to the Audit & Supervisory Board Members of the Company in a timely manner.
- (3) The rules of the Group specify that officers and employees of the Group may blow the whistle to the Audit & Supervisory Board Members of the Company. In addition, dismissal or other unfavorable treatment due to such whistle-blowing shall be prohibited.
- 9. Matters concerning policies on the handling of expenses or debts resulting from the execution of the duties by the Audit & Supervisory Board Members, including procedures for the advance payment or indemnification of expenses, etc.
- (1) If the Audit & Supervisory Board Members make requests to the Company for the advance payment of expenses, etc. with respect to the execution of their duties in accordance with the Companies Act, the Company shall have the relevant departments discuss such request, and except in cases where it proves that the expense or debt relating to such request is not necessary for the execution of the duties by such Audit & Supervisory Board Members, it shall pay such expense or debt promptly.

- (2) If the Audit & Supervisory Board requests the hiring of its own outside experts (lawyer, certified public accountant, etc.) who will serve as advisors to the Audit & Supervisory Board Members, the Company shall bear the expenses except in cases where it proves that such hiring is not necessary for the execution of the duties by such Audit & Supervisory Board Members.
- (3) In order to pay expenses, etc. resulting from the execution of the duties by the Audit & Supervisory Board Members, the Company shall set a certain amount of budget every year.

### 10. Other systems for ensuring effective audits by the Audit & Supervisory Board Members

The Audit & Supervisory Board Members shall attend meetings of the board of directors and have the right to attend Executive Management Committee and the other important meetings and committees, and express their opinions.

### **Corporate Governance Structure**

To ensure swift decision-making and risk management in response to the fast-evolving business environment, the Company implements the corporate governance described below.

### 1. Management structure and outside officers

As of 29th June 2020, the Company has ten directors (whose terms of office are one year), of whom three are "outside directors" as defined in Article 2 Paragraph 15 of the Companies Act, and four Audit & Supervisory Board Members, of whom two are "outside auditors" as defined in Article 2 Paragraph 16 of the Companies Act.

### 2. Structures for execution and supervision

The Company holds a meeting of the board of directors once every month as a rule, and an extraordinary meeting of the board of directors, whenever necessary. At a meeting of the board of directors significant matters are reported and resolutions are made on such matters. Audit & Supervisory Board Members attend each meeting of the board of directors, too. This enables Audit & Supervisory Board Members to continually monitor the performance of directors' concerning execution.

The Chief Actuary appointed by the board of directors is involved in actuarial matters, and submits written opinions to the board of directors in each fiscal term, verifying matters specified in the Insurance Business Law.

### 3. Structure of Audit by Audit & Supervisory Board Members

The Company is a company with an Audit & Supervisory Board. At the Company, audits by Audit & Supervisory Board Members are performed in accordance with the audit policy, audit plan, etc. determined by the Audit & Supervisory Board. At meetings of the Audit & Supervisory Board, which are held once a month in principle, significant matters concerning audits reported by Audit & Supervisory Board Members, directors, the Internal Audit Department, and the accounting auditors are discussed and resolutions are made on such matters.

### 4. Internal audit structure

With regard to internal audits, the Internal Audit Department performs internal audits under the authorization of the board of directors and reports the results of internal audits periodically to the board of directors and other relevant organizations. The Internal Audit Department provides recommendations and, based on the results of internal audits, makes proposals to audited organizations. The progress of improvement is monitored, as necessary, with the aim of ensuring an effective internal audit structure.

# 5. Cooperation between Audit & Supervisory Board Members and the Internal Audit Department

Audit & Supervisory Board Members and the Internal Audit Department exchange information on the situation regarding each audit and cooperate to facilitate audits.

All the results of internal audits performed by the Internal Audit Department are reported to Audit & Supervisory Board Members.

### 6. Compliance structure

The Company has established the Compliance Committee, which is chaired by the president and consists of four members, including an external lawyer, and the Compliance Steering Committee composed of department managers. Based on the Compliance Program drawn up by the board of directors for each fiscal year, the Company is enhancing the Group-wide compliance structure.

The Company has also set up and runs an in-house help desk and an in-house whistle-blower system for the reporting of inappropriate conduct in the Group.

### 7. Risk management structure

Using quantitative and qualitative approaches, the Company executes integrated risk management by classifying risks to be managed and by specifying the departments in charge in accordance with the risk management policy and risk management rules established by the board of directors.

The board of directors deliberates and makes decisions on material matters concerning risk management and receives reports from risk management departments periodically and, additionally, whenever necessary concerning the situation regarding risk. Thus, systems and structures are put in place that enable the Company's directors to grasp the situation regarding risk throughout the Company.

The Company continues to upgrade its risk management structure in response to changes in the business environment and the situation regarding risk.

### 8. Involvement of third parties (lawyers, accounting auditors, etc.)

The Company consults external lawyers concerning significant legal matters and compliance issues whenever necessary. Also, the Company consults the accounting auditors about significant accounting issues, in addition to the usual accounting audits, whenever necessary.

### Risk Management

The Company conducts management based on the enterprise risk management (ERM) framework established with the aim of continuously enhancing enterprise value through the integrated management of risks associated with strategic objectives.

#### **Risk Management Policy**

Positioning risk management as a critically important task for management, the Company has put in place the policy and rules concerning risk management established by the board of directors. Based on such policy and rules, we select, clarify, and assess risks and control them in an appropriate manner with the objective of enhancing profitability while maintaining financial soundness. Prompted by the recognition that risk management is a key to enhancing enterprise value, we are continually implementing measures to upgrade our risk management.

### **Risk Management Structure and Procedures**

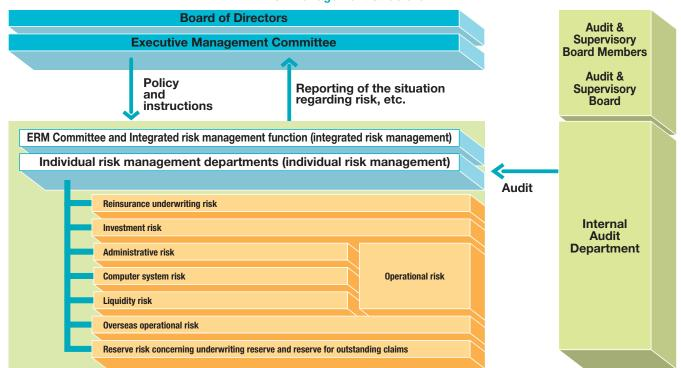
#### 1. Risk Management Structure

In accordance with the risk management policy established by the board of directors, the board of directors has also established rules on ERM, which is a process

involving the continuous enhancement of enterprise value, and management rules for individual risks. Moreover, the board of directors deliberates and makes decisions on material matters concerning risk management and receives reports from risk management departments periodically and, additionally, whenever necessary on the situation regarding risk. Thus, systems and structures are put in place that enable the Company's board of directors to precisely grasp enterprise risks and individual risks.

Furthermore, the Company has the ERM Committee for the purpose of risk management from a perspective crosscutting organizations and risk categories, and systems are in place to ensure that matters concerning material risk management are reviewed by the ERM Committee and then submitted to the board of directors. The Internal Audit Department, from an independent standpoint, assesses and validates the effectiveness of the risk management structure described above.

### **Risk Management Structure**



### 2. Integrated Risk Management

Integrated risk management function spearheads integrated and comprehensive risk management (including comprehensive management of assets and liabilities). The Integrated risk management function measures the integrated risk amount of reinsurance underwriting risk, investment risk, etc., using a stochastic approach and

assesses and checks capital adequacy and risk-returns, also taking into consideration the medium- to long-term perspective. Moreover, based on scenarios, such as the occurrence of a major earthquake or a great decline in the stock market, that would have significant impacts on operations of a reinsurance company, the Integrated risk management function assesses and analyzes by means

of stress tests the extent and the degree of impact of such risks that exceed any normal projection and utilizes the results of the tests for verification of capital adequacy and business continuity.

In addition, with regard to qualitative management, in order to grasp the risk profile of the entire Group, the Company periodically performs exhaustive risk identification, including emerging risks, classifies the risks according to the frequency and the severity, and assesses their materiality.

#### 3. Individual Risk Management

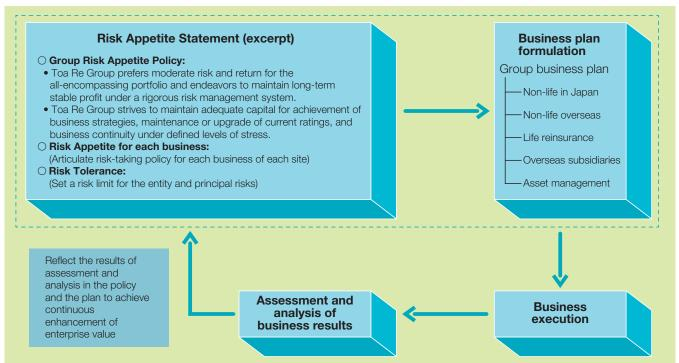
Risks that should be managed individually are classified into reinsurance underwriting risk, investment risk, operational risk, overseas operational risk, and reserve risk concerning underwriting reserve and reserve for outstanding claims. Each of these risks is handled by an individual risk management department in order to respond to them appropriately. Individual risk management departments collaborate with the departments

concerned, including business departments, and implement management according to the characteristics of each risk through the basic processes of risk identification, assessment, monitoring, and control.

### ERM-based Business Operation (Risk Appetite Framework)

The business environment surrounding the Company remains challenging as fierce competition to win contracts is continuing in the reinsurance market while low interest rates are persisting in the financial market. In addition, retained risks associated with business development are becoming increasingly diverse and complex. In these circumstances, the Company has put in place a risk appetite framework as part of ERM to improve profitability while maintaining financial soundness through appropriate management of the Group's capital, returns, and risks.

#### Risk Appetite Framework



In the risk appetite framework, the policies on risk-taking of the entire Group and of each business are articulated as the risk appetite statement, and based on these policies the business plan (including the risk-return plan based on capital allocation) of the entire Group and of each site and each business is formulated. Business is executed based on the plan, and business results, the outcome of the business execution, are assessed and analyzed periodically (including risk-return assessment

and analysis based on capital allocation). The results of the assessment and analysis of business results are reflected in subsequent formulation of policies and plans. By repeating this cycle, the Company aims to continuously enhance profitability while maintaining strong financial soundness.

### **Compliance Structure**

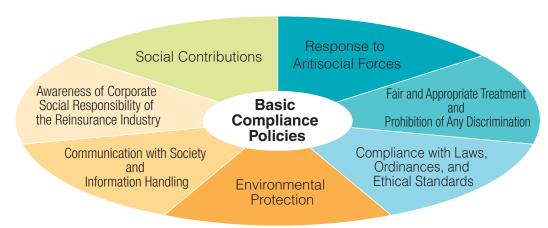
### **Basic Compliance Policies and Compliance Structure**

In the non-life insurance industry, which is an important element of public infrastructure, companies are required to comply with laws and regulations and demonstrate high ethical standards in every aspect of their professional conduct. The business of Toa Re, the only full-line comprehensive reinsurance company headquartered in Japan, is based on globally accepted, free and fair business practices, and moreover, on strict compliance with the laws and regulations and the high ethical standards that constitute the essential foundation for those practices.

Our company has never received any administrative order.

### 1. Basic Compliance Policies and Code of Conduct

Toa Re has established the Basic Compliance Policies, which articulate the Company's mission expressed by its motto "Providing Peace of Mind," and the Code of Conduct to ensure that the policies are put into practice.



#### 2. Compliance Structure

(1) History of Toa Re's promotion of compliance

AUG. 2000 The Basic Compliance Policies is established.

SEP. 2000 The Compliance Department is established.

APR. 2001 Code of Conduct, the Compliance Program and the Rules of Compliance are established. The Compliance Manual is formulated and distributed to all officers and employees.

AUG. 2002 The Compliance Manual for the three overseas branches is formulated.

APR. 2003 The Information Security Policy is established.

MAR. 2004 The Compliance Handbook is prepared and distributed to all officers and employees.

APR. 2005 The Privacy Policy and the Personal Information Handling Rules are established.

MAR. 2009 The Rules concerning the Act on Prevention of Transfer of Criminal Proceeds are established.

JUN. 2009 The Conflict of Interest Management Policy and the Conflict of Interest Management Rules are established.

The Basic Policy for the Antisocial Forces is established.

APR. 2011 The Compliance Manual is published on the intranet.

JUN. 2012 The Handling of Antisocial Forces Rules are established.

DEC. 2014 The Outsourcing Management Rules are established.

MAY 2015 The Whistle-blowing Rules are established.

OCT. 2015 The Specific Personal Information Handling Rules are established.

#### (2) Compliance Structure and Activities

The Company has established the Compliance Committee, which is chaired by the president and whose members include an external lawyer. In addition, the Company has established the Compliance Steering Committee comprising department managers who are appointed as compliance officers. Each department assigns a person to serve as a compliance supervisor, in order to promote compliance activities as a whole organization.

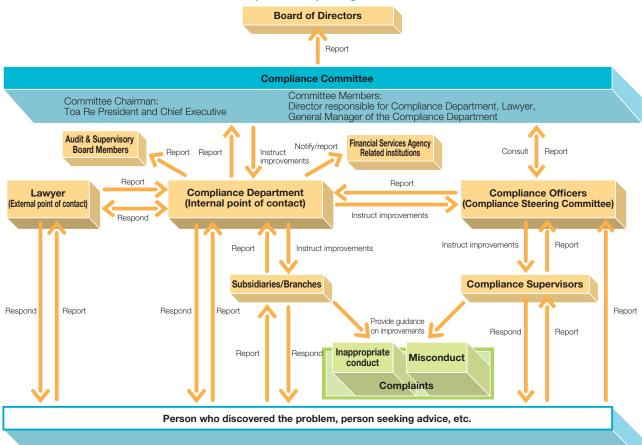
Each fiscal year, the Board of Directors establishes the Compliance Program, a concrete compliance implementation plan, and on the basis of the program the Company conducts education and training and engages in other compliance activities.

Putting in place similar systems at overseas branches and subsidiaries, the Company is striving to strengthen compliance throughout the Group.

#### (3) Whistle-blower system

The Company has established points of contact for employees etc. to report or seek consultation and advice about any unlawful conduct in the Toa Re Group. The Company has put in place a system for reporting to the Compliance Committee, the Board of Directors, and Audit & Supervisory Board Members to enable swift implementation of corrective measures. The Company has also put in place a system to ensure reporting to the supervisory agency if a matter reported is deemed unlawful.

### **Compliance Reporting Structure**



### **Inspection and Audit Structure**

Toa Re is required to undergo inspection by the Financial Services Agency pursuant to the Insurance Business Law. As for external audits, the Company receives accounting audits in accordance with the Companies Act and the Financial Instruments and Exchange Act as well as internal control audits in accordance with the Financial Instruments and Exchange Act by Ernst & Young ShinNihon LLC. There are two types of in-house audits: audits defined by the Companies Act conducted by Audit & Supervisory Board Members and internal audits conducted by the Internal Audit Department in accordance with the internal rules.

### **Declaration of Protection of Personal Data**

### Compliance with the Act on the Protection of Personal Information

The Company considers the management of information assets such as customer information, company information, and information systems to be an important management task.

Furthermore, in light of the importance of personal information protection, the Company has established the Privacy Policy presented below. The Company has also put in place internal regulations, including the Personal Information Handling Rules, and is working to ensure the proper use and secure management of personal information.

### **Privacy Policy**

### The Toa Reinsurance Company's Handling of the Protection of Personal Information

In light of the importance of protecting private information and to increase public trust in the non-life insurance industry, we, Toa Re, shall comply with the "Act on the Protection of Personal Information (Personal Information Protection Act)," the "Act on the Use of Numbers to Identify a Specific Individual in the Administrative Procedure (Numbers Act)," and other relevant laws, ordinances and guidelines, and the "Guidelines Concerning the Protection of Personal Information in General Insurance Companies" regulated by The General Insurance Association of Japan. The Company ensures that personal information obtained from other insurance companies and other sources is properly used and managed, and implement appropriate measures for the secure management of personal information in accordance with the business guidelines of the Financial Services Agency and The General Insurance Association of Japan.

The Company will conduct education and training for its employees so as to ensure that personal information is handled properly. The Company will also continuously work to improve the handling of personal information by, from time to time, reviewing and improving the handling of personal information, and implement appropriate measures to ensure that personal information is securely handled.

- \* Please refer to "Section 1 Handling of Personal Information" listed below for details regarding the handling of personal information other than the specific personal information.
- \* Please refer to "Section 2 Handling of Specific Personal Information" listed below for details regarding the handling of specific personal information.

### **Section 1 Handling of Personal Information**

#### 1. Acquisition of Personal Information

The Company collects personal information through individuals' contract data, accounts, schedules and other documentation provided by other insurance companies in a lawful and proper manner to the extent necessary for the conduct of business.

#### 2. Purposes of Use of Personal Information

The Company receives personal information from other insurance companies to the extent necessary for the purposes of use described below in order to contribute to the management stability and the expansion of the scope of underwriting of other insurance companies through reinsurance. The Company may modify a purpose of use described below only to the extent reasonably deemed to have relevance to the original purpose of use. In such cases, the Company will officially announce the details of the modification on its website or by other means. The Company will not use personal information for any other purpose.

- Reinsurance contract underwriting examinations
- The execution of reinsurance contracts or the provision of incidental services
- Payment of reinsurance claims
- The maintenance or management of reinsurance contracts
- Other matters incidental to the Company's business

#### 3. Items of Personal Information Collected

The personal information collected is information necessary for the conclusion of reinsurance contracts or the payment of reinsurance claims, which includes name, date of birth, gender, address, phone number and the details of insurance contracts.

### 4. Provision of Personal Information to Third Parties and Collection of Personal Information from Third Parties

- (1) The Company shall not provide personal data it has collected to any third party (including any party in a foreign country) except in accordance with laws or ordinances.
  - The Company shall not collect personal information from third parties for any reason other than those stated in
  - 2. Purposes of Use of Personal Information above.
- (2) Unless otherwise stipulated by laws and ordinances, in the case of providing personal information to a third party, the Company shall record matters concerning such provision (date, the identity of the third party receiving the personal information from the Company, the type of personal information provided, etc.), and in the case of collecting personal information from a third party, the Company shall check and record matters concerning such collection (date, the identity of the third party providing the personal information to the Company, the type of personal information collected, how the third party providing the personal information to the Company collected such information, etc.).

#### 5. Outsourcing of Handling of Personal Data

When outsourcing the handling of personal data to external institutions within the scope necessary for achievement of the purposes of use, the Company applies criteria for selection of institutions to which the handling is to be outsourced, checks in advance the information management systems of the institutions, and carries out necessary supervision of the institutions, including monitoring of the institutions' business execution after outsourcing of handling of personal data.

#### 6. Handling of Credit Information

In accordance with Article 53-9 of the Ordinance for Enforcement of the Insurance Business Act, the Company will not use information provided by any credit information organization (which means any organization that collects

information regarding individuals' ability to repay debts and provides such information to the Company) regarding individuals' ability to repay debts for any purposes other than investigating the individuals' ability to repay debts.

#### 7. Handling of Sensitive Information

The Company shall not collect, use, or provide to any third party any personal information whose handling requires special consideration specified by the Act on the Protection of Personal Information or any personal information regarding membership in a labor union, ancestry, domicile by birth, healthcare or sexual life (excluding information that is made open to the public by the individual, a government organization, a local government, a person described in each item of Article 76, Paragraph 1 of the Act on the Protection of Personal Information or a person described in each item of Article 6 of the Enforcement Regulations, or obvious information from an external form obtained by observation of the individual or capturing the image of the individual; hereinafter "sensitive information") unless the party falls under the following conditions.

- With the consent of the person, when sensitive information is acquired, used or provided to third parties to the extent necessary for the purpose of ensuring proper business execution or operation of the insurance business
- When sensitive information is acquired, used or provided to third parties to the extent necessary for the purpose of execution of business including payment of insurance claims where inheritance procedures are involved
- When sensitive information of the employee who is affiliated or associated with organizations including political or religious organizations or labor union is acquired, used or provided to third parties to the extent necessary for the purpose of execution of receipt of insurance premiums, etc.
- Cases in accordance with laws and ordinances
- When it is necessary for the protection of the life, body, or property of an individual
- Cases in which the handling of personal information is specially necessary for improving public health or promoting the sound growth of children
- When it is necessary for the execution of affairs in accordance with laws and ordinances by the national government or local government, or any parties entrusted by the above units

### 8. Notification, Disclosure, Correction, or Cessation of Use of Personal Data in Accordance with the Personal Information Protection Act

The Company responds appropriately and promptly when it receives requests for notification, disclosure, correction, or cessation of use of personal data. Please refer to the contact information below. We appreciate your understanding that costs for handling charges may incurred in case of the notification and disclosure of the use of the retained personal data.

#### 9. Summary of Measures to Ensure the Secure Management of Personal Data

The Company has established the Personal Information Handling Regulations and other rules to prevent any divulgence or loss of or damage to personal data handled by the Company and to ensure that personal data is otherwise securely managed and has implemented security measures, including the establishment of a structure for enforcing security management measures based on those rules and regulations. When handling personal information, the Company always implements appropriate measures to ensure personal information is accurate and current.

### **Section 2 Handling of Specific Personal Information**

Specific personal information refers to the personal information including "Individual Number."

#### 1. Acquisition of Specific Personal Information

The Company collects specific personal information in a lawful and proper manner. Unless otherwise stated by laws and ordinances, the request for the provision of specific personal information is prohibited.

#### 2. Extent of Use of Specific Personal Information

The Company uses specific personal information to the extent of use described below in accordance with laws and ordinances. The Company shall not acquire, use or provide to third parties the specific personal information other than the purposes listed below.

- (1) Execution of affairs in accordance with laws and ordinances concerning "Individual Number"
  - ①Affairs concerning the preparation of report of payment for remuneration or rewards, distribution of dividends or surplus, interest on funds, real estate charges, acquisition of real estate, etc.
  - ②Affairs including the preparation of withholding record of the income of the employee (including the dependents) and the notification for the unemployment insurance, health insurance and pension insurance
- (2) Under the following conditions in accordance with laws and ordinances
  - **1** When payment of money occurs during severe disasters
  - ②Cases in which the handling of personal information is necessary for the protection of the life, body, or property of an individual and in which the consent of the person is obtained or it is difficult to obtain the consent of the person

### 3. Outsourcing of Handling of Specific Personal Information

The Company may outsource part of the affairs concerning "Individual Number" to another business body. When outsourcing the handling of specific personal information, the Company applies criteria for selection of institutions to which the handling is to be outsourced, checks in advance the information management systems of the institutions, and carries out necessary supervision of the institutions.

#### 4. Summary of Measures to Ensure the Secure Management of Specific Personal Information

The Company has implemented sufficient security measures, including the establishment of the handling regulations and the structure for enforcing security management measures to prevent any divulgence or loss of or damage to specific personal information handled by the Company and to ensure that specific personal information is otherwise securely managed.

### **Section 3 General Inquiry**

Please contact us by using the following information for the inquiries, counseling and complaints concerning the handling of personal information (including specific personal information described above) as well as for the notification of the purpose of use, etc.

<Contacts>

The Toa Reinsurance Company, Limited

Compliance Department

Contact for Personal Information

Tel: 03-3253-3309

(Operation hours: 9:30a.m. - 5:00p.m. Closed on Sat., Sun., Public Holidays, the Year-end and New Year Holidays)

The Company is a member of The General Insurance Association of Japan, an authorized personal information protection organization. The Association handles inquiries and complaints concerning the handling of personal information of the affiliated companies.

<Contacts>

The General Insurance Association of Japan

General Insurance ADR Center (General Insurance Counseling and ADR Center Tokyo)

Address: 7/F WATERRAS ANNEX, 2-105 Kanda-awajicho, Chiyoda-ku, Tokyo, 101-0063

Tel: 03-3255-1470

(Operation hours: 9:00a.m. - 5:00p.m. Closed on Sat., Sun., Public Holidays, the Year-end and New Year Holidays)

Website: https://www.sonpo.or.jp/en/

### Corporate Social Responsibility (CSR)

Positioning environmental protection and contribution to the community as essential elements of the Toa Re Mission Statement, we are striving to promote initiatives to fulfill our Corporate Social Responsibility (CSR). In accordance with "Mission 2020", our medium-term management plan launched in April 2018, the entire Group will implement various measures concerning CSR to realize our corporate vision.

### **Initiatives for Clients**

Toa Re holds various reinsurance seminars and workshops in Japan and overseas to improve communication and share knowledge with our clients.

### STEP

Every year, Toa Re holds STEP, a seminar for junior staff working in direct non-life insurance companies in Japan (generally, with less than one year of experience). The STEP curriculum incorporates numerous case studies involving trainee participation and straightforward explanations of fundamental principles of reinsurance and practices. The seminar is appreciated by participating companies as valuable training of practical benefit in business.



STEP (June 2019)

### STEP LIFE

Every year, Toa Re holds STEP LIFE, a training program on medical underwriting for employees of direct life insurance companies, small amount and short term insurers and co-operatives in Japan who are engaged in underwriting. In fiscal 2019, we held it three times (in July, August, and September) for a total of 62 participants, the highest number ever.

We consider it important that our medical doctors and underwriters share their knowledge concerning medical underwriting with our clients not only as a client service



STEP LIFE (July, August, September 2019)

but also as an initiative that will raise the level of underwriting in Japan. We intend to continue to offer STEP LIFE while progressively enriching its content.

#### **RST**

The objective of Reinsurance Seminar of Toa (RST) is to deepen the relationships with clients by enhancing mutual understanding. Toa Re invites major clients, mainly from Asian countries, and presents lectures on Japan's insurance market, while also providing opportunities to experience Japanese culture and others, to get to know Toa Re.

The non-life program consisted of lectures on the non-



RST (August 2019)

life insurance market, various insurance products, major risks and reinsurance arrangements in Japan, a workshop on reinsurance, virtual disaster experience with an earthquake simulation vehicle, etc.

The life program consisted of lectures on medical insurance and pensions in Japan in view of the growing needs of medical insurance products and products corresponding to a society of longevity in many countries. From the participants, presentations on their products and services were made. The seminar helped deepen mutual understanding.

These programs were highly appreciated by the participants because of the quality of the expertise offered.

### Non-life Insurance and Reinsurance Seminars

In July 2019, Toa Re held a seminar for clients in Thailand. Drawing on the expertise of our subsidiary TRE, the event included a lecture on construction & engineering (re)insurance. The seminar was well received by our clients.

For clients in Asia, we intend to continue holding various seminars corresponding to local needs in order to deepen our fruitful relationships with them and contribute to the sound development of the reinsurance industry in the Asia region.



Seminar in Thailand (July 2019)

### Life Insurance and Reinsurance Seminars

In fiscal 2019, Toa Re held seminars on medical underwriting in the Kansai area and Tokyo. In overseas, we dispatched instructors to seminars held in Malaysia, Indonesia, Singapore, and China and introduced Japan's advanced cases concerning life insurance and reinsurance. These seminars were well received by our clients.

We intend to continue holding various seminars and making presentations in order to offer clients insights and information on life insurance and reinsurance, which will help them accomplish their objectives, while also contributing to the development of the market.



Seminar in Indonesia (August 2019)

## Seminars for Co-operative Insurers (regulated Kyosai) and Small Amount and Short Term Insurers

Toa Re is vigorously promoting the co-operative reinsurance business as well as holding various seminars for co-operative insurers and small amount and short term insurers in order to enhance client services and cultivate new clients.

In addition to seminars on reinsurance, seminars on product development, and seminars on regulations, we hold various seminars in response to clients' requests. Our seminars are highly appreciated by the participants. We intend to continue providing such seminars to contribute clients' business development.

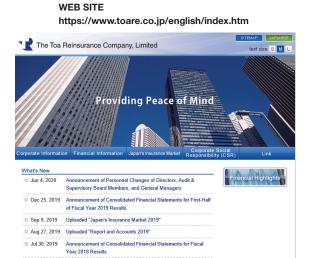


Reinsurance seminar

### **Initiatives for Shareholders**

Toa Re continues to build a stable management-base as a strategic objective. A major part of this effort focuses on reinforcing the solid relationships we have with our shareholders.

We are stepping up our investor relations activities. For example, we meet with our shareholders before and/or after our Ordinary General Meeting of Shareholders to report on the closing of our financial accounts. Furthermore, we make every effort to respond quickly to inquiries from our shareholders. In this way, we hope to build on the long-term relationships of trust we enjoy with our shareholders. (The latest Consolidated Financial Statements are available on our corporate website. https://www.toare.co.jp/english/index.htm)



#### REPORT AND ACCOUNTS



### Initiatives for Employees

It is our belief that a strong framework encourages employees both in their work and in achieving their personal self-development goals. We have in place performance appraisal and salary systems which provide a fair evaluation of employees' abilities and performance.

To help employees achieve a healthy work-life balance, we have introduced child and nursing care leave systems together with shorter working hours for employees with young children. We aim to create a workplace environment where employees are encouraged to make full use of these systems. We also provide welfare programs and various other programs for our employees.

Toa Re's greatest asset is its human resources. The personal growth of our employees underpins our ability as a reinsurance service provider to enhance the value of the products and services that we provide to clients and for the benefit all our stakeholders.

We strive to develop employees who are not only equipped with professional expertise but also with a sense of humanity and responsibility. Our employees are committed to making use of their experiences and knowledge for the benefit of society and clients. Toa Re puts in place various systems to foster excellent human resources while striving to cultivate a vigorous corporate culture that encourages employees to embrace challenges.

### **Environmental Protection and Social Contribution Activities**

Our environmental protection activities are focused on the mitigation of global warming, an issue with profound implications for the insurance business.

We also engage in social contribution activities to support the realization and continuation of "peace of mind" and development of communities and society in Japan and around the world as a good corporate citizen.

Hereafter, we continue to improve such activities to contribute to lower environmental burden for preservation our environment. Toa Re also facilitates employees to understand and to get interested in social contribution activities.

### Offering Sustainable Seafood Lunches

Sustainable seafood refers to seafood products that are caught through sustainable fishing that accord consideration to resource management as well as environmental and social impacts, and is called MSC-certified seafood products. Our cafeteria acquired the Chain of Custody (CoC) certificate from the Marine Stewardship Council (MSC) for a management system for lunch menus prepared using MSC-certified seafood products, and periodically offers sustainable seafood lunches.





Poster posted at company cafeteria

MSC Certification Label

### Lectures on Environmental Issues

To contribute to protection of the global environment, Toa Re and the General Insurance Institute of Japan have been jointly holding a series of lectures on environmental issues.

In fiscal 2019, Ms. Rika Sueyoshi, Representative Director of Ethical Association, gave a lecture titled "Our Choice Changes the Future—Recommendation of 'Ethical Consumption'."



2019 Lecture (October 24, 2019)
"Our Choice Changes the Future
—Recommendation of 'Ethical Consumption'"

### **Book Donations**

Wishing to inspire children to take an informed interest in environmental issues, Toa Re donates books on environmental themes to the eight public elementary schools in Chiyoda-ku every year on Earth Day (April 22).

### Participation in TABLE FOR TWO

We participate in TABLE FOR TWO (TFT), a program simultaneously addressing issues concerning hunger in developing countries and obesity and lifestyle-related diseases in developed countries.

If TFT lunches are purchased at our cafeteria, by setting aside a certain amount as donation, a portion of the total amount will be used to provide school lunches for children in developing countries.

Vending machines at Toa Re Head Office support a TFT donation program. A portion of sales from these vending machines is donated to TFT.

### Event to Support Recovery of Disasteraffected Areas

Toa Re held the following events to support Kyoto, Osaka and Hyogo prefectures, which were severely affected by Typhoon Jebi in September 2018, and the regions affected by the earthquake that occurred in June 2019 whose epicenter was in the Sea of Japan off the coast of Yamagata.

### Lunch to Support the Areas Affected by Typhoon Jebi

For four days in late October and early November, the cafeteria at Toa Re Head Office offered lunch menus consisting of dishes made using ingredients from Kyoto, Osaka and Hyogo prefectures in order to further promote vitalization of the disaster-affected areas.

### Yamagata Earthquake Recovery Support Marché

A fair selling specialties from Yamagata and Niigata prefectures, including snacks and sake, was held on October 25, 2019, in the lobby on the first floor of Toa Re Head Office.



Yamagata Earthquake Recovery Support Marché

### **Review of Operations**

The Toa Reinsurance Company, Limited, and Subsidiaries For the years ended 31st March 2020 and 2019

### **Underwriting Income and Expenses**

Underwriting income for the consolidated fiscal year increased ¥21,067 million year on year to ¥270,450 million, mainly owing to an increase in net premiums written. Meanwhile, underwriting expenses for the consolidated fiscal year increased ¥22,313 million year on year to ¥280,340 million, mainly because provision of underwriting reserves and net claims paid increased. As a result, underwriting income after deducting underwriting expenses amounted to a negative figure of ¥9,889 million for the year under review, a decrease of ¥1,246 million year on year.

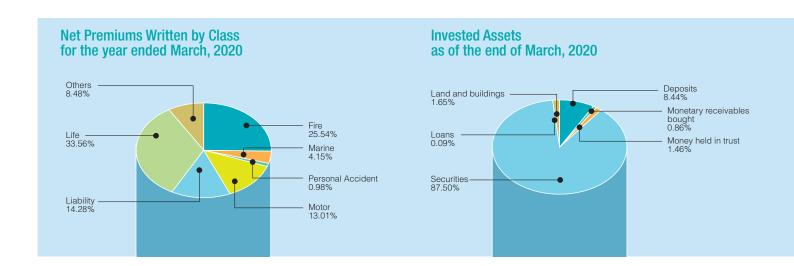
### **Investment Income and Expenses**

Investment income for the consolidated fiscal year increased ¥10,036 million year on year to ¥27,028 million, mainly owing to an increase in gain on trading securities. Meanwhile, investment expenses decreased ¥157 million year on year to ¥2,982 million, mainly owing to a decrease in loss on sales of securities. As a result,

investment income after deducting investment expenses amounted to ¥24,046 million for the year under review, an increase of ¥10,194 million year on year. The return on investment (income yield) decreased 0.17 percentage points to 2.39%.

### **Ordinary Profit/Loss**

Ordinary profit/loss is calculated by deducting underwriting, investment, operating and general administrative expenses, and other ordinary expenses from underwriting, investment, and other ordinary income. For the consolidated fiscal year, ordinary income amounted to ¥88 million, an increase of ¥7,478 million year on year from the ordinary loss. After accounting for extraordinary income, extraordinary loss and current and deferred income taxes, net loss attributable to owners of the parent for the consolidated fiscal year amounted to ¥2,141 million, an improvement of ¥5,008 million year on year.



### Consolidated Summary of Underwriting

The Toa Reinsurance Company, Limited and Subsidiaries For the years ended 31st March 2020 and 2019

	Millions	Millions of yen	
	2020	2019	U.S. dollars <b>2020</b>
Fire			
Net premiums written Net claims paid Net loss ratio	¥ 69,009 47,022 68.14%	¥ 64,270 50,575 78.69%	\$ 634,099 432,068
Marine			
Net premiums written Net claims paid Net loss ratio	11,205 8,414 75.10%	10,035 6,380 63.58%	102,958 77,313
Personal Accident			
Net premiums written Net claims Paid Net loss ratio	2,641 1,037 39.28%	2,787 1,047 37.59%	24,267 9,528
Motor			
Net premiums written Net claims paid Net loss ratio	35,167 24,359 69.27%	32,229 24,569 76.24%	323,137 223,826
Liability			
Net premiums written Net claims paid Net loss ratio	38,585 18,895 48.97%	32,121 17,907 55.75%	354,543 173,619
Life			
Net premiums written Net claims paid Net loss ratio	90,692 76,642 84.51%	88,027 72,406 82.25%	833,336 704,235
Others			
Net premiums written Net claims paid Net loss ratio	22,950 14,644 63.81%	18,816 11,033 58.64%	210,879 134,558
Total			
Net premiums written Net claims paid Net loss ratio	¥270,252 191,017 70.68%	¥248,288 183,922 74.08%	\$2,483,249 1,755,186

### **Consolidated Summary of Investments**

The Toa Reinsurance Company, Limited and Subsidiaries For the years ended 31st March 2020 and 2019

Invested Assets	Millions of yen		Percentage of total		Thousands of U.S. dollars	
	2020	2019	2020	2019	2020	
Deposits	¥ 48,900	¥ 25,288	6.87%	3.64%	\$ 449,324	
Monetary receivables bought	4,999	1,999	0.70	0.29	45,934	
Money held in trust	8,433	8,684	1.19	1.25	77,487	
Securities	506,766	515,874	71.21	74.32	4,656,491	
Loans	515	517	0.07	0.08	4,732	
Land and buildings	9,543	9,691	1.34	1.40	87,687	
Total	579,158	562,056	81.38	80.98	5,321,676	
Total assets	¥711,690	¥694,088	100.00%	100.00%	\$6,539,465	

<ul> <li>Securities</li> </ul>	Million	ns of yen	Percentag	e of total	Thousands of U.S. dollars
	2020	2019	2020	2019	2020
Government bonds	¥ 9,893	¥ 16,161	1.95%	3.13%	\$ 90,903
Municipal bonds	435	1,350	0.09	0.26	3,997
Corporate bonds	100,532	98,921	19.84	19.18	923,752
Stocks	77,865	96,042	15.36	18.62	715,473
Foreign securities	305,038	295,930	60.19	57.36	2,802,885
Other securities	13,000	7,469	2.57	1.45	119,452
Total	¥506,766	¥515,874	100.00%	100.00%	\$4,656,491

Interest and Dividend Income	Millior	ns of yen	Thousands of U.S. dollars
	2020	2019	2020
Cash in Bank	¥ 110	¥ 87	\$ 1,010
Monetary receivables bought	2	1	18
Money held in trust	62	58	569
Securities	11,508	12,458	105,742
Loans	5	5	45
Land and buildings	94	77	863
Subtotal	11,784	12,689	108,278
Others	439	227	4,033
Total	¥12,224	¥12,916	\$112,321

Overseas Investment	Millior	ns of yen	Percentag	e of total	Thousands of U.S. dollars
	2020	2019	2020	2019	2020
Foreign currency					
Foreign bonds	¥250,748	¥238,043	<b>72.15</b> %	75.19%	\$2,304,033
Foreign stocks	18,249	21,386	5.25	6.75	167,683
Others	43,928	25,946	12.64	8.19	403,638
Subtotal	312,926	285,375	90.04	90.13	2,875,365
Yen					
Foreign bonds	17,311	19,654	4.98	6.21	159,064
Others	17,299	11,586	4.98	3.66	158,954
Subtotal	34,611	31,240	9.96	9.87	318,028
Total	¥347,537	¥316,616	100.00%	100.00%	\$3,193,393

### **Consolidated Financial Statements**

### **Consolidated Balance Sheet**

The Toa Reinsurance Company, Limited and Subsidiaries As of 31st March 2020 and 2019

ASSETS	Million	ns of yen	Thousands of U.S. dollars (Note 1(2))
	2020	2019	2020
Cook and deposits		¥ 25,289	\$ 449,324
Cash and deposits Monetary receivables bought	¥ 48,900 4,999	₹ 25,269 1,999	\$ 449,324 45,934
·		,	
Money held in trust	8,433	8,684	77,48
Securities (Notes 5(2), (4) and (5))	506,766	515,874	4,656,49
Loans (Note 5 (3))	515	517	4,73
Tangible fixed assets (Note 5 (1))			
Land	6,733	6,736	61,86
Buildings	2,810	2,954	25,82
Leased assets	263	129	2,41
Other tangible fixed assets	167	200	1,53
	9,973	10,021	91,63
ntangible fixed assets	•	,	•
Software	1,912	2,504	17,56
Software in progress	301	2,004	2,76
	2	2	2,70
Other intangible fixed assets			
	2,217	2,507	20,37
Other assets		0.4.507	
Foreign reinsurance accounts receivable	62,596	64,597	575,17
Rest of other assets	30,172	29,766	277,23
	92,769	94,364	852,42
Deferred tax assets	37,161	34,896	341,45
Less: Allowance for doubtful accounts	(46)	(66)	(42
Total assets	¥711,690	¥694,088	\$6,539,46
IABILITIES AND NET ASSETS		ns of yen	Thousands of U.S. dollars (Note 1(2))
	Millior <b>2020</b>	ns of yen 2019	U.S. dollars
Liabilities			U.S. dollars (Note 1(2))
<b>Liabilities</b> Underwriting funds	2020	2019	U.S. dollars (Note 1(2)) 2020
<b>Liabilities</b> Underwriting funds Outstanding claims	2020 ¥254,740	2019 ¥231,920	U.S. dollars (Note 1(2)) 2020 \$2,340,71
<b>Liabilities</b> Underwriting funds	2020 ¥254,740 236,841	2019 ¥231,920 228,698	U.S. dollars (Note 1(2)) 2020 \$2,340,71 2,176,24
<b>Liabilities</b> Underwriting funds Outstanding claims	2020 ¥254,740	2019 ¥231,920	U.S. dollars (Note 1(2)) 2020 \$2,340,71 2,176,24
Liabilities Underwriting funds Outstanding claims Underwriting reserves	2020 ¥254,740 236,841	2019 ¥231,920 228,698	U.S. dollars (Note 1(2)) 2020 \$2,340,71 2,176,24 4,516,96
Liabilities Underwriting funds Outstanding claims Underwriting reserves Other liabilities	2020 ¥254,740 236,841 491,581	2019 ¥231,920 228,698 460,619	U.S. dollars (Note 1(2)) 2020 \$2,340,71 2,176,24 4,516,96 306,83
Liabilities Underwriting funds Outstanding claims Underwriting reserves Other liabilities Net defined benefit liabilities	¥254,740 236,841 491,581 33,393	2019 ¥231,920 228,698 460,619 35,076	U.S. dollars (Note 1(2)) 2020 \$2,340,71 2,176,24 4,516,96 306,83 79,98
Liabilities Underwriting funds Outstanding claims Underwriting reserves Other liabilities Net defined benefit liabilities Accrued retirement benefits for directors	¥254,740 236,841 491,581 33,393 8,705	2019 ¥231,920 228,698 460,619 35,076 7,871	U.S. dollars (Note 1(2)) 2020 \$2,340,71 2,176,24 4,516,96 306,83 79,98
Liabilities Underwriting funds Outstanding claims Underwriting reserves Other liabilities Net defined benefit liabilities Accrued retirement benefits for directors Reserve under the special law	¥254,740 236,841 491,581 33,393 8,705 178	2019 ¥231,920 228,698 460,619 35,076 7,871 151	U.S. dollars (Note 1(2)) 2020 \$2,340,71 2,176,24 4,516,96 306,83 79,98 1,63
Liabilities Underwriting funds Outstanding claims Underwriting reserves Other liabilities Net defined benefit liabilities Accrued retirement benefits for directors	¥254,740 236,841 491,581 33,393 8,705 178 10,688	2019 ¥231,920 228,698 460,619 35,076 7,871 151 10,424	U.S. dollars (Note 1(2)) 2020 \$2,340,71 2,176,24 4,516,96 306,83 79,98 1,63
Liabilities Underwriting funds Outstanding claims Underwriting reserves Other liabilities Net defined benefit liabilities Accrued retirement benefits for directors Reserve under the special law Reserve for price fluctuation	¥254,740 236,841 491,581 33,393 8,705 178 10,688 10,688	2019 ¥231,920 228,698 460,619 35,076 7,871 151 10,424 10,424	U.S. dollars (Note 1(2)) 2020 \$2,340,71 2,176,24 4,516,96 306,83 79,98 1,63 98,20
Liabilities Underwriting funds Outstanding claims Underwriting reserves Other liabilities Net defined benefit liabilities Accrued retirement benefits for directors Reserve under the special law Reserve for price fluctuation	¥254,740 236,841 491,581 33,393 8,705 178 10,688	2019 ¥231,920 228,698 460,619 35,076 7,871 151 10,424	U.S. dollars (Note 1(2)) 2020 \$2,340,71 2,176,24 4,516,96 306,83 79,98 1,63 98,20
Liabilities Underwriting funds Outstanding claims Underwriting reserves Other liabilities Net defined benefit liabilities Accrued retirement benefits for directors Reserve under the special law Reserve for price fluctuation Total liabilities	¥254,740 236,841 491,581 33,393 8,705 178 10,688 10,688	2019 ¥231,920 228,698 460,619 35,076 7,871 151 10,424 10,424	U.S. dollars (Note 1(2)) 2020 \$2,340,71 2,176,24 4,516,96 306,83 79,98 1,63 98,20 98,20
Liabilities Underwriting funds Outstanding claims Underwriting reserves  Other liabilities Net defined benefit liabilities Accrued retirement benefits for directors Reserve under the special law Reserve for price fluctuation  Total liabilities  Net assets	¥254,740 236,841 491,581 33,393 8,705 178 10,688 10,688	2019 ¥231,920 228,698 460,619 35,076 7,871 151 10,424 10,424	U.S. dollars (Note 1(2)) 2020 \$2,340,71 2,176,24 4,516,96 306,83 79,98 1,63 98,20 98,20
Liabilities Underwriting funds Outstanding claims Underwriting reserves Other liabilities Net defined benefit liabilities Accrued retirement benefits for directors Reserve under the special law Reserve for price fluctuation Total liabilities  Net assets Shareholders' equity	¥254,740 236,841 491,581 33,393 8,705 178 10,688 10,688 544,548	2019 ¥231,920 228,698 460,619 35,076 7,871 151 10,424 10,424 514,144	\$2,340,71 2,176,24 4,516,96 306,83 79,98 1,63 98,20 98,20 5,003,65
Liabilities Underwriting funds Outstanding claims Underwriting reserves Other liabilities Net defined benefit liabilities Accrued retirement benefits for directors Reserve under the special law Reserve for price fluctuation Total liabilities  Net assets Shareholders' equity Capital stock	2020 ¥254,740 236,841 491,581 33,393 8,705 178 10,688 10,688 544,548	2019 ¥231,920 228,698 460,619 35,076 7,871 151 10,424 10,424 514,144 5,000	U.S. dollars (Note 1(2)) 2020 \$2,340,71 2,176,24 4,516,96 306,83 79,98 1,63 98,20 98,20 5,003,65
Liabilities Underwriting funds Outstanding claims Underwriting reserves Other liabilities Net defined benefit liabilities Accrued retirement benefits for directors Reserve under the special law Reserve for price fluctuation Total liabilities  Net assets Shareholders' equity Capital stock Capital surplus	2020 ¥254,740 236,841 491,581 33,393 8,705 178 10,688 10,688 544,548 5,000 313	2019 ¥231,920 228,698 460,619 35,076 7,871 151 10,424 10,424 514,144 5,000 219	U.S. dollars (Note 1(2)) 2020 \$2,340,71 2,176,24 4,516,96 306,83 79,98 1,63 98,20 98,20 5,003,65
Liabilities Underwriting funds Outstanding claims Underwriting reserves Other liabilities Net defined benefit liabilities Accrued retirement benefits for directors Reserve under the special law Reserve for price fluctuation Total liabilities  Net assets Shareholders' equity Capital stock Capital surplus Retained earnings	2020  ¥254,740 236,841  491,581 33,393 8,705 178  10,688 10,688 544,548  5,000 313 122,778	2019 ¥231,920 228,698 460,619 35,076 7,871 151 10,424 10,424 514,144 5,000 219 121,005	U.S. dollars (Note 1(2))  2020  \$2,340,71 2,176,24 4,516,96 306,83 79,98 1,63  98,20 98,20 5,003,65
Liabilities Underwriting funds Outstanding claims Underwriting reserves Other liabilities Net defined benefit liabilities Accrued retirement benefits for directors Reserve under the special law Reserve for price fluctuation Total liabilities  Net assets Shareholders' equity Capital stock Capital surplus	\$254,740 236,841 491,581 33,393 8,705 178 10,688 10,688 544,548 5,000 313 122,778 (5,796)	2019 ¥231,920 228,698 460,619 35,076 7,871 151 10,424 10,424 514,144 5,000 219 121,005 (6,581)	U.S. dollars (Note 1(2))  2020  \$2,340,71 2,176,24 4,516,96 306,83 79,98 1,63  98,20 98,20 5,003,65  45,94 2,87 1,128,16 (53,25
Liabilities Underwriting funds Outstanding claims Underwriting reserves  Other liabilities Net defined benefit liabilities Accrued retirement benefits for directors Reserve under the special law Reserve for price fluctuation  Total liabilities  Net assets Shareholders' equity Capital stock Capital surplus Retained earnings Treasury stock	2020  ¥254,740 236,841  491,581 33,393 8,705 178  10,688 10,688 544,548  5,000 313 122,778	2019 ¥231,920 228,698 460,619 35,076 7,871 151 10,424 10,424 514,144 5,000 219 121,005	U.S. dollars (Note 1(2))  2020  \$2,340,71 2,176,24 4,516,96 306,83 79,98 1,63  98,20 98,20 5,003,65  45,94 2,87 1,128,16 (53,25
Liabilities Underwriting funds Outstanding claims Underwriting reserves  Other liabilities Net defined benefit liabilities Accrued retirement benefits for directors Reserve under the special law Reserve for price fluctuation  Total liabilities  Net assets Shareholders' equity Capital stock Capital surplus Retained earnings Treasury stock  Accumulated other comprehensive income	\$254,740 236,841 491,581 33,393 8,705 178 10,688 10,688 544,548 5,000 313 122,778 (5,796) 122,295	2019 ¥231,920 228,698 460,619 35,076 7,871 151 10,424 10,424 514,144 5,000 219 121,005 (6,581) 119,644	U.S. dollars (Note 1(2))  2020  \$2,340,71 2,176,24 4,516,96 306,83 79,98 1,63  98,20 98,20 5,003,65  45,94 2,87 1,128,16 (53,25 1,123,72
Liabilities Underwriting funds Outstanding claims Underwriting reserves  Other liabilities Net defined benefit liabilities Accrued retirement benefits for directors Reserve under the special law Reserve for price fluctuation  Total liabilities  Net assets Shareholders' equity Capital stock Capital surplus Retained earnings Treasury stock  Accumulated other comprehensive income Net unrealized gains on available-for-sale securities, net of tax	\$254,740 236,841 491,581 33,393 8,705 178 10,688 10,688 544,548 5,000 313 122,778 (5,796) 122,295 43,116	2019  ¥231,920 228,698  460,619 35,076 7,871 151  10,424 10,424 514,144  5,000 219 121,005 (6,581) 119,644 58,095	U.S. dollars (Note 1(2))  2020  \$2,340,71 2,176,24 4,516,96 306,83 79,98 1,63  98,20 98,20 5,003,65  45,94 2,87 1,128,16 (53,25 1,123,72
Liabilities Underwriting funds Outstanding claims Underwriting reserves  Other liabilities Net defined benefit liabilities Accrued retirement benefits for directors Reserve under the special law Reserve for price fluctuation  Total liabilities  Net assets Shareholders' equity Capital stock Capital surplus Retained earnings Treasury stock  Accumulated other comprehensive income Net unrealized gains on available-for-sale securities, net of tax Net foreign currency translation adjustments	\$254,740 236,841 491,581 33,393 8,705 178 10,688 10,688 544,548 5,000 313 122,778 (5,796) 122,295 43,116 4,018	2019  ¥231,920 228,698  460,619 35,076 7,871 151  10,424 10,424 514,144  5,000 219 121,005 (6,581) 119,644  58,095 3,829	U.S. dollars (Note 1(2)) 2020  \$2,340,71 2,176,24 4,516,96 306,83 79,98 1,63 98,20 98,20 5,003,65  45,94 2,87 1,128,16 (53,25 1,123,72 396,17 36,91
Liabilities Underwriting funds Outstanding claims Underwriting reserves  Other liabilities Net defined benefit liabilities Accrued retirement benefits for directors Reserve under the special law Reserve for price fluctuation  Total liabilities  Net assets Shareholders' equity Capital stock Capital surplus Retained earnings Treasury stock  Accumulated other comprehensive income Net unrealized gains on available-for-sale securities, net of tax	\$254,740 236,841 491,581 33,393 8,705 178 10,688 10,688 544,548 5,000 313 122,778 (5,796) 122,295 43,116 4,018 (2,288)	2019  ¥231,920 228,698  460,619 35,076 7,871 151  10,424 10,424 514,144  5,000 219 121,005 (6,581) 119,644  58,095 3,829 (1,624)	U.S. dollars (Note 1(2)) 2020  \$2,340,71 2,176,24 4,516,96 306,83 79,98 1,63 98,20 98,20 5,003,65  45,94 2,87 1,128,16 (53,25 1,123,72 396,17 36,91 (21,02
Liabilities Underwriting funds Outstanding claims Underwriting reserves  Other liabilities Net defined benefit liabilities Accrued retirement benefits for directors Reserve under the special law Reserve for price fluctuation  Total liabilities  Net assets Shareholders' equity Capital stock Capital surplus Retained earnings Treasury stock  Accumulated other comprehensive income Net unrealized gains on available-for-sale securities, net of tax Net foreign currency translation adjustments Remeasurements of defined benefit plans	\$254,740 236,841 491,581 33,393 8,705 178 10,688 10,688 544,548 5,000 313 122,778 (5,796) 122,295 43,116 4,018 (2,288) 44,845	2019  ¥231,920 228,698 460,619 35,076 7,871 151  10,424 10,424 514,144  5,000 219 121,005 (6,581) 119,644  58,095 3,829 (1,624) 60,300	U.S. dollars (Note 1(2)) 2020  \$2,340,71 2,176,24 4,516,96 306,83 79,98 1,63  98,20 98,20 5,003,65  45,94 2,87 1,128,16 (53,25 1,123,72 396,17 36,91 (21,02 412,06
Underwriting reserves  Other liabilities  Net defined benefit liabilities Accrued retirement benefits for directors Reserve under the special law Reserve for price fluctuation  Total liabilities  Net assets Shareholders' equity Capital stock Capital surplus Retained earnings Treasury stock  Accumulated other comprehensive income Net unrealized gains on available-for-sale securities, net of tax Net foreign currency translation adjustments	\$254,740 236,841 491,581 33,393 8,705 178 10,688 10,688 544,548 5,000 313 122,778 (5,796) 122,295 43,116 4,018 (2,288)	2019  ¥231,920 228,698  460,619 35,076 7,871 151  10,424 10,424 514,144  5,000 219 121,005 (6,581) 119,644  58,095 3,829 (1,624)	U.S. dollars (Note 1(2))

### Consolidated Statement of Income

The Toa Reinsurance Company, Limited and Subsidiaries For the years ended 31st March 2020 and 2019

	Million	ns of yen	Thousands of U.S. dollars (Note 1(2))
	2020	2019	2020
Ordinary income and expenses:			
Ordinary income			
Underwriting income			
Net premiums written	¥270,252	¥248,288	\$2,483,24
Investment income on deposit premiums	198	220	1,81
Reversal of underwriting reserves	_	869	-,0-
Other underwriting income		4	_
Caract and a many most no	270,450	249,383	2,485,06
Investment income		2 .0,000	_, 100,00
Interest and dividends income	12,162	12,858	111,75
Gain on trading securities	6,763		62,14
Gain on sales of securities	7,953	4,290	73,07
Gain on redemption of securities	80	61	73
Gain on derivatives	263	<del></del>	2,41
Other investment income	3	1	2
Transfer of investment income on deposit premiums	(198)	(220)	(1,81
Transier of investment income on deposit premiums	27,028	16,991	248,35
Other ordinary income	278	250	2,55
	297,757	266,625	2,735,98
Ordinary expenses	231,131	200,023	2,700,00
Underwriting expenses			
Net claims paid	191,017	183,922	1,755,18
Commissions and brokerage (Note 6(1))	56,101	52,731	515,49
Provision for outstanding claims	23,652	21,213	217,32
Provision for underwriting reserves	8,164	21,210	75,01
Other underwriting expenses	1,404	159	12,90
Other underwriting expenses	280,340	258,026	2,575,94
Investment expenses	200,340	230,020	2,373,34
Loss on money held in trust	240	491	2,20
Loss on sales of securities	832	1,324	7,64
Impairment losses on securities	363	264	3,33
			-
Loss on redemption of securities  Loss on derivatives	191	172 51	1,75
Other investment expenses	1 254	834	12.4/
Other investment expenses	1,354 2,982	3,139	12,44 27,40
Operating and general administrative averages (Nata C (1))	44.000	10.000	404.4
Operating and general administrative expenses (Note 6 (1))	14,306	12,820	131,45
Other ordinary expenses	•	0	
Interest expenses	0	0	
Loss on bad debts	1	_	-
Other expenses	38	29	34
	39	29	35
	297,668	274,015	2,735,16
Ordinary profit (loss)	¥ 88	¥ (7,390)	\$ 80

	Millions of yen		Thousands of U.S. dollars (Note 1(2))	
	2020	2019	2020	
Extraordinary income and loss:				
Extraordinary income				
Gain on disposal of fixed assets	¥ 1	¥ 0	\$ 9	
Gain on negative goodwill	339	_	3,114	
Reversal of reserve under the special law				
Reversal of reserve for price fluctuation	_	488	_	
	341	488	3,133	
Extraordinary loss				
Loss on disposal of fixed assets	6	13	55	
Provision for reserve under the special law				
Provision for reserve for price fluctuation	264	_	2,425	
	270	13	2,480	
Income (loss) before income taxes	159	(6,915)	1,460	
Income taxes:				
Current	321	(366)	2,949	
Deferred	1,979	601	18,184	
	2,300	235	21,133	
Net loss	(2,141)	(7,150)	(19,672)	
Net loss attributable to owners of the parent	¥(2,141)	¥(7,150)	\$ (19,672)	

### Consolidated Statement of Comprehensive Income

The Toa Reinsurance Company, Limited and Subsidiaries For the year ended 31st March 2020 and 2019

	Millions of yen			Thousands of U.S. dollars (Note 1(2))	
	2020		2019	2020	
Comprehensive income					
Net loss	¥ (2,141)	¥	(7,150)	\$ (19,672)	
Other comprehensive income					
Net unrealized gains on available-for-sale securities, net of tax	(9,934)		(10,315)	(91,279)	
Net foreign currency translation adjustments	188		(2,560)	1,727	
Remeasurements of defined benefit plans, net of tax	(664)		315	(6,101)	
Total other comprehensive income (Note 7(1))	(10,410)		(12,560)	(95,653)	
	¥ (12,552)	¥	(19,711)	\$ (115,335)	
(Breakdown)					
Comprehensive income attributable to owners of the parent	¥ (12,552)	¥	(19,711)	\$ (115,335)	
Comprehensive income attributable to non-controlling interests	_		_	_	

### Consolidated Statement of Changes in Shareholders' Equity

The Toa Reinsurance Company, Limited and Subsidiaries For the years ended 31st March 2020 and 2019

For the year ended 31st March 2020	Millions of yen Shareholders' equity					
	Balance at the beginning of the period	¥5,000	¥219	¥121,005	¥(6,581)	¥119,644
Cumulative effects of changes in accounting policies			5,044		5,044	
Restated balance	5,000	219	126,049	(6,581)	124,688	
Changes during the period						
Dividends from retained earnings			(1,129)		(1,129)	
Net loss attributable to owners of the parent			(2,141)		(2,141)	
Disposal of treasury stock		94		784	878	
Others					_	
Net changes in items other than shareholders' equity						
Total changes during the period	_	94	(3,271)	784	(2,392)	
Balance at the end of the period	¥5,000	¥313	¥122,778	¥(5,796)	¥122,295	
	A	ccumulated other cor	mprehensive income	·	_	
	Net unrealized gains on	Net foreign		Total accumulated		

	Accumulated other comprehensive income				
	Net unrealized gains on available-for-sale securities, net of taxes	Net foreign currency translation adjustments	Remeasurements of defined benefit plans	Total accumulated other comprehensive income	Total net assets
Balance at the beginning of the period	¥58,095	¥3,829	¥(1,624)	¥60,300	¥179,944
Cumulative effects of changes in accounting policies	(5,044)			(5,044)	_
Restated balance	53,051	3,829	(1,624)	55,256	179,944
Changes during the period					
Dividends from retained earnings					(1,129)
Net loss attributable to owners of the parent					(2,141)
Disposal of treasury stock					878
Others					_
Net changes in items other than shareholders' equity	(9,934)	188	(664)	(10,410)	(10,410)
Total changes during the period	(9,934)	188	(664)	(10,410)	(12,802)
Balance at the end of the period	¥43,116	¥4,018	¥(2,288)	¥44,845	¥167,141

### Thousands of U.S. dollars (Note 1(2))

	Shareholders' equity					
-	Capital	Capital	Retained	Treasury	Total shareholders'	
	stock	surplus	earnings	stock	equity	
Balance at the beginning of the period	\$45,943	\$2,012	\$1,111,871	\$(60,470)	\$1,099,365	
Cumulative effects of changes in accounting policies			46,347		46,347	
Restated balance	45,943	2,012	1,158,219	(60,470)	1,145,713	
Changes during the period						
Dividends from retained earnings			(10,373)		(10,373)	
Net loss attributable to owners of the parent			(19,672)		(19,672)	
Disposal of treasury stock		863		7,203	8,067	
Others					_	
Net changes in items other than shareholders' equity						
Total changes during the period	_	863	(30,056)	7,203	(21,979)	
Balance at the end of the period	\$45,943	\$2,876	\$1,128,163	\$(53,257)	\$1,123,725	

	Accumulated other comprehensive income				
	Net unrealized gains on available-for-sale securities, net of taxes	Net foreign currency translation adjustments	Remeasurements of defined benefit plans	Total accumulated other comprehensive income	Total net assets
Balance at the beginning of the period	\$533,814	\$35,183	\$(14,922)	\$554,075	\$1,653,441
Cumulative effects of changes in accounting policies	(46,347)			(46,347)	_
Restated balance	487,466	35,183	(14,922)	507,727	1,653,441
Changes during the period					
Dividends from retained earnings					(10,373)
Net loss attributable to owners of the parent					(19,672)
Disposal of treasury stock					8,067
Others					_
Net changes in items other than shareholders' equity	(91,279)	1,727	(6,101)	(95,653)	(95,653)
Total changes during the period	(91,279)	1,727	(6,101)	(95,653)	(117,633)
Balance at the end of the period	\$396,177	\$36,919	\$(21,023)	\$412,064	\$1,535,798

# For the year ended 31st March 2019

Mil	lions	of:	ver
1 7 111		Oi	y Oi

	Shareholders' equity				
	Capital stock	Capital surplus	Retained earnings	Treasury stock	Total shareholders' equity
Balance at the beginning of the period	¥5,000	¥124	¥129,496	¥(6,931)	¥127,688
Cumulative effects of changes in accounting policies					_
Restated balance	5,000	124	129,496	(6,931)	127,688
Changes during the period					
Dividends from retained earnings			(1,123)		(1,123)
Net loss attributable to owners of the parent			(7,150)		(7,150)
Disposal of treasury stock		95		350	445
Others			(216)		(216)
Net changes in items other than shareholders' equity					
Total changes during the period	_	95	(8,490)	350	(8,044)
Balance at the end of the period	¥5,000	¥219	¥121,005	¥(6,581)	¥119,644

	A	ccumulated other c	comprehensive income	<del></del> -	
	Net unrealized gains on available-for-sale securities, net of taxes	Net foreign currency translation adjustments	Remeasurements of defined benefit plans	Total accumulated other comprehensive income	Total net assets
Balance at the beginning of the period	¥68,411	¥6,390	¥(1,940)	¥72,861	¥200,550
Cumulative effects of changes in accounting policies					_
Restated balance	68,411	6,390	(1,940)	72,861	200,550
Changes during the period					
Dividends from retained earnings					(1,123)
Net loss attributable to owners of the parent					(7,150)
Disposal of treasury stock					445
Others					(216)
Net changes in items other than shareholders' equity	(10,315)	(2,560)	315	(12,560)	(12,560)
Total changes during the period	(10,315)	(2,560)	315	(12,560)	(20,605)
Balance at the end of the period	¥58,095	¥3,829	¥(1,624)	¥60,300	¥179,944

# Consolidated Statement of Cash Flows

The Toa Reinsurance Company, Limited and Subsidiaries For the years ended 31st March 2020 and 2019

	Million	ns of yen	Thousands of U.S. dollars (Note 1(2))
	2020	2019	2020
Cash flows from operating activities			
Income (loss) before income taxes	¥ 159	¥ (6,915)	\$ 1,46
Depreciation and amortization	913	630	8,38
Gain on negative goodwill	(339)	_	(3,114
Increase (decrease) in outstanding claims	24,041	20,469	220,90
Increase (decrease) in underwriting reserves	8,236	(935)	75,67
Increase (decrease) in allowance for doubtful accounts	(17)	(1)	(15
Increase (decrease) in accrued retirement benefits for directors	26	(16)	23
Increase (decrease) in accrued bonuses for employees	1	(1)	
Increase (decrease) in net defined benefit liabilities	25	(51)	22
Increase (decrease) in reserve for price fluctuation	264	(488)	2,42
Interest and dividends income	(12,162)	(12,858)	(111,75
Loss (gain) on securities	(13,409)	(2,590)	(123,21
Interest expenses	0	(2,550)	(120,21
Foreign exchange loss (gain)	470	91	4,31
Loss (gain) on tangible fixed assets	4	13	3,01
Loss (gain) on money held in trust	240	491	2,20
Decrease (increase) in other assets (other than investing and financing activities)	2,678	(26,234)	24,60
Increase (decrease) in other liabilities (other than investing and financing activities)	(8,995)	11,429	(82,65
Others, net	142	131	1,30
Subtotal	2,279	(16,835)	20,94
Interest and dividends received	13,374	13,562	122,88
Interest and dividends received	(0)	(0)	122,00
Income taxes paid	(160)	(2,709)	(1,47
Income taxes paid	1,102	(2,703)	10,12
Net cash provided by (used in) operating activities	16,596	(5,982)	152,49
ash flows from investing activities			
Net decrease (increase) in deposits	48	(91)	44
Increase in money held in trust	_	(1,000)	_
Purchases of securities	(152,681)	(99,895)	(1,402,93
Proceeds from sales or redemption of securities	165,304	100,990	1,518,91
Loans made	(500)	_	(4,59
Proceeds from collection of loans	<b>501</b>	46	4,60
Total of net cash provided by (used in) investment transactions	12,673	50	116,44
Total of net cash provided by (used in) operating activities and investment transactions		(5,932)	268,94
Purchase of tangible fixed assets	(86)	(177)	(79
Proceeds from sales of tangible fixed assets	12	1	11
Purchase of intangible fixed assets	(241)	(338)	(2,21
Purchase of shares of subsidiaries resulting in change in the scope of consolidation (Note 9(2))	_	(16)	_
Others, net (Note 9(2))	793		7,28
Net cash provided by (used in) investing activities	13,152	(481)	120,84
eash flows from financing activities			•
Proceeds from disposal of treasury stock	878	445	8,06
Dividends paid	(1,129)	(1,123)	(10,37
Repayment for lease liabilities	(1,129)	(83)	(10,37
Net cash provided by (used in) financing activities	(334)	(760)	(3,06
		, ,	-
ffect of exchange rate changes on cash and cash equivalents	(504)	(575)	(4,63
let increase (decrease) in cash and cash equivalents	28,908	(7,800)	265,62
Cash and cash equivalents at the beginning of the period	33,287	41,087	305,86
Cash and cash equivalents at the end of the period (Note 9(1))	¥ 62,195	¥ 33,287	\$ 571,48

The accompanying notes are an integral part of the statements.

# **Notes to the Consolidated Financial Statements**

## 1. Basis of Presenting the Consolidated Financial Statements

(1) The accompanying consolidated financial statements of The Toa Reinsurance Company, Limited (the "Company") and its subsidiaries (collectively, the "Companies") are prepared on the basis of accounting principles generally accepted in Japan, which are different in certain respects as to both application and disclosure requirements of International Financial Reporting Standards, and are compiled from the consolidated financial statements prepared by the Company as required by the Financial Instruments and Exchange Act of Japan.

The consolidated financial statements are not intended to present the consolidated financial position, results of operations and cash flows in accordance with accounting principles and practices generally accepted in countries and jurisdictions other than Japan.

The accompanying consolidated financial statements incorporate certain reclassifications and rearrangements in order to present them in a form that is more familiar to readers outside Japan.

- (2) Amounts in U.S. dollars are included solely for the convenience of readers outside Japan. The rate of ¥108.83 = US\$1, the rate of exchange on 31st March 2020, has been used in translation. The inclusion of such amounts is not intended to imply that Japanese yen has been or could be readily converted, realized or settled in U.S. dollars at this rate or any other rate.
- (3) Fractional amounts of less than ¥1 million or \$1 thousand have been rounded down. Accordingly, the totals in yen and US dollars do not necessarily agree with the sum of the individual amounts.

# 2. Principal Matters for Preparation of Consolidated Financial Statements

- (1) Scope of Consolidation
  - A. Consolidated Subsidiaries

Of the Company's subsidiaries, three subsidiaries are consolidated. The names of the consolidated subsidiaries are as follows:

- The Toa Reinsurance Co. of America (U.S.A.)
- The Toa 21st Century Reinsurance Co., Ltd. (Switzerland)
- Toa Re Corporate Member Limited (United Kingdom)
- B. Non-consolidated Subsidiary

The other subsidiary is a small-scale operation, in terms of total assets, ordinary profit (loss), net income (loss) for the year and retained earnings, and is excluded from the scope of consolidation, due to its insignificant effect on the consolidated financial statements of the Company as a whole. The name of the non-consolidated subsidiary is as follows:

- Sundai Company, Limited.
- (2) Application of the Equity Method

Since the effect of the non-consolidated subsidiary on the net income (loss) for the year and the retained earnings is negligible and it is considered immaterial, this company is not accounted for by the equity method.

(3) Fiscal Years of Consolidated Subsidiaries

The fiscal year ends of all consolidated subsidiaries are 31st December. Since the differences in the fiscal year ends do not exceed three months, financial statements as of the fiscal year end of each subsidiary are used in preparing the consolidated financial statements. As for significant transactions occurring between that date and the date of the Company's fiscal year end, necessary adjustments are made upon consolidation.

- 4) Significant Accounting Policies
  - A. Financial Instruments
    - (a) Trading Securities

Trading securities are carried at fair value. Cost of sales is calculated using cost determined by the moving-average method.

- (b) Stocks of Non-consolidated Subsidiaries not Accounted for by the Equity Method Stocks of non-consolidated subsidiaries not accounted for by the equity method are recorded at cost determined by the moving-average method.
- (c) Available-for-sale Securities

Available-for-sale securities with fair value are carried at fair value based on the prices prevailing in the market on the balance sheet date and others. Unrealized gains or losses, net of tax are included in a separate component of net assets. Cost of sales is calculated using cost determined by the moving-average method. Available-for-sale securities whose fair value cannot be measured reliably are recorded at cost or amortized cost determined by the moving-average method.

(d) Money Held in Trust

Securities held in individually managed money trusts that are mainly invested in securities for trading are carried at fair value.

(e) Derivatives

Derivatives are carried at fair value.

- B. Depreciation Method for Fixed Assets
  - (a) Tangible Fixed Assets (Except for Leased Assets) Depreciation of tangible fixed assets (except for leased assets) held by the Company is calculated by the declining balance method.

However, the depreciation of buildings (except for fixtures attached to buildings) acquired on or after 1st April 1998, and the depreciation of fixtures attached to buildings and structures acquired on or after 1st April 2016, are calculated by the straight-line method. Depreciation of property and equipment held by consolidated subsidiaries is mainly calculated by the straight-line method.

(b) Intangible Fixed Assets (Except for Leased Assets) Amortization of intangible fixed assets (except for leased assets) is calculated by the straight-line method. Amortization of software for internal use is calculated by the straight-line method over its estimated useful life (5 years).

### (c) Leased Assets

Depreciation of leased assets held by the Company with regard to finance leases for which ownership does not transfer to the lessees is calculated by the straight-line method over a period up to the length of the relevant lease contracts with no residual value.

### C. Accounting Policies for Major Reserves

### (a) Allowance for Doubtful Accounts

The Company books an allowance for doubtful accounts, in accordance with the standard for self-assessment of assets and rules for write-offs and provisions, as follows:

- (i) For debts of debtors who are legally or formally bankrupt (due to bankruptcy, special liquidation or suspension of service at clearing houses, etc.) or virtually bankrupt, a reserve is provided based on the amount that remains after anticipated proceeds from the disposal of collateral and the anticipated recovery of debt through guarantees are deducted from the debt balances.
- (ii) For debts of debtors who are likely to become bankrupt, a reserve is provided based on the amount considered to be necessary to cover the amount that remains after anticipated proceeds from the disposal of collateral and the anticipated recovery of debt through guarantees are deducted from the debt balances. This reserve amount is based on an overall judgment regarding the solvency status of each debtor.
- (iii) For debts other than those described above, a reserve is provided for an amount determined by multiplying debt balances by the default rate, which is computed based on historical loan loss experience in certain previous period.

All debts are assessed by each asset management department of the Company in accordance with the standard for self-assessment of assets. The allowance for doubtful accounts mentioned above is computed based on the result of this assessment and rules for write-offs and provisions. These results are audited by the Internal Audit Department which is independent from each department.

### (b) Accrued Retirement Benefits for Directors

Accrued retirement benefits for directors are provided on the basis of the estimated amounts to be paid based on internally established rules at the end of the fiscal year.

### (c) Reserve for Price Fluctuation

The Company books a reserve for price fluctuation in accordance with Article 115 of the Insurance Business Law to provide for contingent losses caused by price fluctuation on stocks and other investments.

### D. Retirement Benefits

(a) Method of Attributing Expected Retirement Benefits to Periods

In calculating retirement benefit obligations, the method of attributing the expected retirement benefits to periods is mainly based on the benefit formula method.

(b) Method for Amortizing Actuarial Differences The Company fully amortizes actuarial differences in the following fiscal year.

### E. Hedge Accounting

The fair value hedge accounting and the assignment accounting are applied to certain forward foreign exchange contracts utilized to hedge future foreign exchange risk associated with monetary credits and debts, etc. denominated in foreign currencies. Assessment of hedge effectiveness is omitted since the hedge is highly effective because the principal conditions of the hedging instruments and the hedged items are identical, and meets the required conditions to apply the assignment accounting.

### F. Cash and Cash Equivalents

Cash and cash equivalents in the consolidated statement of cash flows comprise cash on hand, deposits able to be withdrawn on demand and short-term investments such as time deposits with original maturities of three months or less and which have minimal risk of fluctuation in value.

# G. Other Significant Accounting Policies

Consumption Tax Accounting Treatment

Consumption tax is accounted for separately from the transactions subject to such tax. However, the consumption tax on certain expenses, such as operating and general administrative expenses, is included in those expenses. Non-deductible consumption tax on the purchase of assets is included in "Rest of other assets" and amortized evenly over a period of five years.

## 3. Changes in Accounting Policy

ASU No.2016-01 "Recognition and Measurement of Financial Assets and Financial Liabilities." has been applied from the fiscal year ended March 31, 2020 at overseas consolidated subsidiaries that apply US GAAP.

Due to this update, previously, the Company has changed the Equity Investments classified as available-for-sale securities in overseas consolidated subsidiaries into trading securities from the fiscal year ended March 31, 2020 and has changed the method of recording changes in unrealized gains and losses related to the Equity Investments in the consolidated statement of comprehensive income into the method of recording changes in unrealized gains and losses related to the Equity Investments in the consolidated statement of income.

The Company has transferred net unrealized gains on available-for-sale securities, net of tax related to the Equity Investments at the end of the fiscal year ended March 31, 2019 to retained earnings as of the beginning of the fiscal year ended March 31, 2020.

As a result, retained earnings have increased by ¥5,044 million (\$46,347 thousand) and net unrealized gains on available-for-sale securities, net of tax has decreased by the same amount at the beginning of the fiscal year ended March 31, 2020. The effect on ordinary profit and income before income taxes for the fiscal year ended March 31, 2020 increased ¥978 million(\$8,986 thousand), respectively.

Additionally, the financial impact of this update on per share information is described in "19. Per Share Information".

#### 4. Additional Information

Not only does the COVID-19 pandemic have far-reaching impacts on the economy and business activities, but it is difficult to predict how it will develop and when it will be brought under control. Given the probability that the pandemic will persist for at least the first three months of the fiscal year ending March 31, 2021, the Company assumes that the Group's insurance underwriting and investment operations will be affected. Based on this assumption, the Company used data on past economic crises and available information as references for judging recoverability of deferred tax assets and made accounting estimates, assuming that the pandemic would have negative impacts on future financial performance.

Actual results may differ from these estimates because the current estimates involve significant uncertainty.

### 5. Notes to the Consolidated Balance Sheet

(1) The amounts of accumulated depreciation and advanced depreciation of tangible fixed assets are as follows:

	Millions	of yen	Thousands of U.S. dollars (Note 1(2))
	2020	2019	2020
Accumulated depreciation	¥9,863	¥9,673	\$90,627
Advanced depreciation	29	29	266

(2) The carrying amounts of stocks of a non-consolidated subsidiary are as follows:

			Thousands of
	Millions	of yen	U.S. dollars (Note 1(2))
	2020	2019	2020
Securities	¥10	¥10	\$91

### (3) Impaired Loans

There is no balance of impaired loans, including loans to borrowers under bankruptcy proceedings, overdue loans, loans past due for three months or more and loans with altered lending conditions, as of 31st March 2020 and 2019.

The definitions of impaired loans are as follows:

A. "Loans to borrowers under bankruptcy proceedings" are non-accrual loans (excluding loans written off) which apply to circumstances as stated in Article 96, paragraph 1, subparagraph 3 or Article 96, paragraph 1, subparagraph 4 of the Order for Enforcement of the Corporation Tax Act (Government Ordinance No. 97, 1965) which have no prospects for recovery or repayment of principal or interest because payment of principal or interest has not been received for a substantial period or for other reasons.

- B. "Overdue loans" are those loans on which accrued interest income has not been recognized, excluding loans to borrowers under bankruptcy proceedings and excluding loans for which interest payments have been rescheduled with the aim of providing restructuring assistance and support.
- C. "Loans past due for three months or more" are those loans for which payments of principal or interest has not been received for a period of three months or more, beginning with the next day following the last due date for such payments, and are not included in loans to borrowers under bankruptcy proceedings or overdue loans.
- D. "Loans with altered lending conditions" are those loans for which the Company has provided more favorable terms and conditions than those contained in the original loan agreement (including reducing interest rates, rescheduling interest and principal payments, or the waiving of claims on the borrowers) to the borrowers with the aim of providing restructuring assistance and support. Such loans exclude loans to borrowers under bankruptcy proceedings, overdue loans and loans past due for three months or more.
- (4) The carrying amounts of assets pledged as collateral are as follows:

	Millions	Millions of yen	
	2020	2019	2020
Securities	¥25,944	¥25,627	\$238,390

These securities are pledged to deposit for overseas operations and to establish letters of credit.

(5) The amounts of securities lent under loan agreements are as follows:

Millions	of yen	U.S. dollars (Note 1(2))
2020	2019	2020
¥6,057	¥4,436	\$55,655

## 6. Notes to the Consolidated Statement of Income

(1) The significant components of business expenses are as follows:

	Millions	s of yen	Thousands of U.S. dollars (Note 1(2))
	2020	2019	2020
Commissions, net of reinsurance ceded	¥56,101	¥52,731	\$515,492

Business expenses are the total of "Operating and general administrative expenses" and "Commissions and brokerage" in the consolidated statement of income.

### 7. Notes to the Consolidated Statement of Comprehensive Income

 Reclassification Adjustments and Income Tax Effects of Other Comprehensive Income

	Millions	of yen	Thousands of U.S. dollars (Note 1(2))
	2020	2019	2020
Net unrealized gains on available-for-sale securities, net of tax:			
Gains (losses) arising during the period Reclassification adjustments	¥(7,595) (6,646)	¥(10,575) (2,586)	\$(69,787) (61,067)
Before income tax effect adjustments Income tax effects	(14,241) 4,307	(13,161) 2,846	(130,855) 39,575
Net unrealized gains (losses) on available-for-sale securities, net of tax	(9,934)	(10,315)	(91,279)
Net foreign currency translation adjustments:			
Gains (losses) arising during the period Reclassification adjustments	(70) <b>50</b> 6	(3,276) 802	(643) 4,649
Before income tax effect adjustments Income tax effects	435 (247)	(2,473) (86)	3,997 (2,269)
Net foreign currency translation adjustments	188	(2,560)	1,727
Remeasurements of defined benefit plans, net of tax:			
Gains (losses) arising during the period Reclassification adjustments	(975) 132	130 280	(8,958) 1,212
Before income tax effect adjustments	(843) 178	410 (95)	(7,746) 1.635
Remeasurements of defined benefit plans, net of tax	(664)	315	(6,101)
Total other comprehensive income	¥(10,410)	¥(12,560)	\$(95,653)

# 8. Notes to the Consolidated Statement of Changes in Shareholders' Equity For the year ended 31st March 2020

(1) Detailed Information for Outstanding Shares and Treasury Stock

			TI	housand shares
	Number of shares as of 1st April 2019		Number of shares decreased during the period	
Outstanding shares				
Common stock	98,070	_	_	98,070
Class A stock	1,930	_	_	1,930
Total	100,000	_	_	100,000
Treasury stock				
Common stock	9,612	_	1,146	8,466
Total	9,612	_	1,146	8,466

The number of shares decreased during the period in common treasury stock is 1,146 thousand shares, as a result of disposal by third party allotment.

# (2) Detailed Information for Cash Dividends Dividends paid

	Type of shares	Total dividends	Dividend per share	Dividend record date	Effective date
General meeting of shareholders on 27th June 2019	Common stock	¥ 1,105million \$ 10,153 thousand (Note 1(2))	¥ 12.5 \$ 0.11 (Note 1(2))	31st March 2019	28th June 2019
General meeting of shareholders on 27th June 2019	Class A stock	¥ 24million \$ 220 thousand (Note 1(2))	¥ 12.5 \$ 0.11 (Note 1(2))	31st March 2019	28th June 2019

Of dividends with record date within the year ended 31st March 2020, dividends with the effective date after 31st March 2020

	Type of shares	Total dividends	Source of dividends		Dividend record date	Effective date
General meeting of shareholders on 26th June 2020	Common stock		Retained earnings	¥ 12.5 \$ 0.11 (Note 1(2))	31st March 2020	29th June 2020
General meeting of shareholders on 26th June 2020	Class A stock	¥ 24 million \$ 220 thousand (Note 1(2))	Retained earnings	¥ 12.5 \$ 0.11 (Note 1(2))	31st March 2020	29th June 2020

For the year ended 31st March 2019

(1) Detailed Information for Outstanding Shares and Treasury Stock

			TI	housand shares
	Number of shares as of 1st April 2018		Number of shares decreased during the period	
Outstanding shares				
Common stock	98,070	_	_	98,070
Class A stock	1,930	_	_	1,930
Total	100,000	_	_	100,000
Treasury stock				
Common stock	10,124	_	512	9,612
Total	10,124	_	512	9,612

The number of shares decreased during the period in common treasury stock is 512 thousand shares, as a result of disposal by third party allotment.

## Detailed Information for Cash Dividends Dividends paid

	Type of shares	Total dividends	Dividend per share	Dividend record date	Effective date
General meeting of shareholders on 28th June 2018	Common stock	¥ 1,099million	¥ 12.5	31st March 2018	29th June 2018
General meeting of shareholders on 28th June 2018	Class A stock	¥ 24million	¥ 12.5	31st March 2018	29th June 2018

Of dividends with record date within the year ended 31st March 2018, dividends with the effective date after 31st March 2019

	Type of shares	Total dividends	Source of dividends			Effective date
General meeting of shareholders on 27th June 2019	Common stock	¥ 1,105 million	Retained earnings	¥ 12.5	31st March 2019	28th June 2019
General meeting of shareholders on 27th June 2019	Class A stock	¥ 24 million	Retained earnings	¥ 12.5	31st March 2019	28th June 2019

## 9. Notes to the Consolidated Statement of Cash Flows

(1) Reconciliations of the balance of cash and cash equivalents at the end of the period to the amounts shown in the consolidated balance sheet are as follows:

			Millions of yen			S. dollars
			2020	2019		2020
Ī	Cash and deposits	¥	48,900	¥ 25,289	\$	449,324
	Monetary receivables bought		4,999	1,999		45,934
	Securities		506,766	515,874		4,656,491
	Time deposits with original maturities of more than three months		(188)	(237)		(1,727)
	Securities other than cash equivalents	(	498,282)	(509,638)		(4,578,535)
	Cash and cash equivalents	¥	62,195	¥ 33,287	\$	571,487

(2) Major components of assets and liabilities of newly consolidated subsidiaries due to acquisition of shares

For the year ended 31st March 2020

The Toa 21st Century Reinsurance Co., Ltd., a wholly owned consolidated subsidiary company, acquired of all shares of CEDIMAR AG held by Alparfin AG on 14th June 2019.

At the same date, The Toa 21st Century Reinsurance Co., Ltd. conducted absorption merger, with The Toa 21st Century Reinsurance Co., Ltd. as the surviving company and CEDIMAR AG, as the dissolving company.

Therefore, "Others, net" in investing activities include net proceeds for acquisition and merger of CEDIMAR AG.

Assets and liabilities at the acquisition and merger date, the acquisition cost of CEDIMAR AG's shares and net proceeds for acquisition and merger of CEDIMAR AG are as follows:

	Millions of yen	Thousands of U.S. dollars (Note 1(2))
Total assets	¥ 5,033	\$ 46,246
Cash and deposits	5,000	45,943
Total liabilities	(486)	(4,465)
Accrued income taxes	(329)	(3,023)
Gain on negative goodwill	(339)	(3,114)
Acquisition cost of CEDIMAR AG's shares	4,207	38,656
Cash and cash equivalents held at CEDIMAR AG	(5,000)	(45,943)
Net proceeds for acquisition and merger of CEDIMAR AG	¥ 793	\$ 7.286

For the year ended 31st March 2019

Toa Re Corporate Member Limited (hereinafter TRCM) is included in the scope of consolidation due to acquisition of shares. The components of assets and liabilities at the acquisition date, the acquisition cost of TRCM's shares and net consideration paid for acquisition of TRCM are as follows:

	Millions of	of yen
Total assets	¥ 2,3	393
Foreign reinsurance accounts receivable	2,3	372
Total liabilities	(2,3	376)
Foreign reinsurance accounts payable	(2,3	372)
Acquisition cost of TRCM's shares		16
Cash and cash equivalents held at TRCM		_
Net consideration paid for acquisition of TRCM	¥	16

(3) Cash flows from investing activities include those related to insurance business.

## 10. Financial Instruments

- (1) Outline of Financial Instruments
  - A. Policy for Financial Instruments

The Company underwrites non-life reinsurance (such as Fire, Marine, Personal accident, Motor, General liabilities reinsurance) and life reinsurance. The Company invests in financial instruments paying attention to adequate safety, liquidity and profitability, as a funding source of the reinsurance claims to be paid securely and promptly.

The Company maintains Enterprise Risk Management system to control investment risk, to keep adequate solvency in case of the risk occurrence.

B. Types of Financial Instruments and Related Risk
The Company holds financial instruments mainly for the
purpose of investment and business cooperation. Main
components of the instruments are bonds, stocks and
investment trust funds, which are exposed to price risk
due to market fluctuation (interest rate, foreign exchange
rate and stock price), and credit risk of the issuers.

Derivatives utilized by the Company are forward foreign exchange contracts. Forward foreign exchange contracts are utilized for hedging fluctuation risk in future foreign exchange rates, arising from foreign bonds. The hedge accounting is applied to certain forward foreign exchange contracts. Additionally, derivatives applying the hedge accounting are described in "Principal Matters for Preparation of Consolidated Financial Statements".

Derivatives are only taken out with counterparties or referenced entities with a high credit rating.

Loans are exposed to credit risk due to breach of contracts.

### C. Risk Management for Financial Instruments

The board of directors establishes risk management policies and internal rules for investment, and defines risk management department to be responsible for risk managements, management processes and management methodologies. The department in charge performs the risk managements in accordance with the policies and the rules, and condition of the risk is reported to the board regularly or properly, to enable the board to recognize the actual condition of the risk.

Foreign consolidated subsidiaries establish investment policies and manage the risk in accordance with the policies, and hold investment committee and other meetings regularly to discuss condition of risk management and future investment policies. The third party investment management arrangements are made in accordance with the investment guidelines and compliance with the guidelines is monitored.

As part of the audit for the risk management, Internal Audit Department performs internal audit under its internal audit plan for the risk management mentioned above.

- (a) Market risk management
  - (i) Interest rate risk management The department in charge recognizes risk amount by "Value at Risk" (hereafter "VaR"), sensitivity analysis for interest rate and other methods, and monitors the compliance with the rules. Then it reports to the board regularly.
  - (ii) Foreign exchange risk management The department in charge recognizes risk amount by VaR of foreign bonds, sensitivity analysis and other methods, and monitors the compliance with the rules. In addition, the department in charge of integrated risk management recognizes overall foreign exchange risk amount (offsetting foreign currency assets and liabilities). Then they report to the board regularly.
  - (iii) Price fluctuation risk management The department in charge recognizes risk amount by VaR, sensitivity analysis for market and other methods, and monitor the compliance with the rules. Then it reports to the board regularly.

### (b) Credit risk management

With respect to credit risk of bond issuer, the department in charge regularly recognizes market environments, financial condition, credit information and fair value. For loans, the department in charge performs credit management such as credit screening, requiring collaterals and guarantees, on individual debtor basis.

Compliance with the rules is reported to the board regularly.

### (c) Liquidity risk management

The Company performs management for liquidity risk by holding assets with adequate liquidity, obtaining committed lines of credit from several financial institutions and others in order to pay the reinsurance claims securely and promptly in addition to appropriate fund management.

Liquidity risk is monitored by the department in charge, and reported to the board regularly.

# D. Supplementary Explanation for the Fair Value of Financial Instruments

The fair value of financial instruments includes market price and price measured reasonably by the Company if market price is not available. Because measurement for price of financial instruments depends on certain assumptions, the use of different assumptions could result in a different price.

## (2) Fair Value of Financial Instruments

As of 31st March 2020

Cash and deposits

Money held in trust

Available for sale

Total assets

Securities

The carrying amounts, fair value and unrealized gain (loss) of financial instruments as of 31st March 2020 and 2019 are as follows. Financial instruments extremely difficult to measure fair value are not included in the table. Also please see note (b) below.

Carrying

Carrying

¥ 25.289

8,684

512,980 ¥546,954 Millions of ven

Unrealized

Unrealized

gain (loss)

Fair value

¥ 25.289

8,684

512,980

¥546,954

	amount	Fair value	gain (loss)
Cash and deposits	¥ 48,900	¥ 48,900	¥ —
Money held in trust	8,433	8,433	_
Securities			
Trading	18,848	18,848	_
Available for sale	484,952	484,952	_
Total assets	¥561,135	¥561,135	¥ —
	Thousands	of U.S. dollars	(Note 1(2))
	Carrying amount	Fair value	Unrealized gain (loss)
Cash and deposits	\$ 449,324	\$ 449,324	<b>\$</b> —
Money held in trust	77,487	77,487	_
Securities			
Trading	173,187	173,187	_
Available for sale	4,456,050	4,456,050	_
Total assets	\$5,156,069	\$5,156,069	<b>\$</b> —
As of 31st March 2019			

### (Notes)

(a) Measuring method for fair value of financial instruments

### (i) Assets

### Cash and deposits

Fair value of cash and deposits is deemed as book value since it is scheduled to be settled in a short period of time and fair value approximates book value.

### Money held in trust

Fair value of the financial instruments managed as trust asset is as follows. Fair value of deposits is deemed as book value since it is scheduled to be settled in a short period of time and fair value approximates book value. Fair value of stocks is based on market quoted price. Fair value of bonds is based on market quoted price, price released by Japan Securities Dealers Association, price quoted by counterparty financial institutions and the over-the-counter average price released by the price vendors. Fair value of quoted derivative is based on market quoted price.

#### Securities

Fair value of stocks is based on market quoted price. Fair value of bonds is based on market quoted price, price released by Japan Securities Dealers Association, price quoted by counterparty financial institutions and the overthe-counter average price released by the price vendors. Fair value of investment trust funds is based on publicly announced price or unit price provided by counterparty financial institutions. With respect to investment in partnership, partnership's property is measured at fair value if available, and then the part of the Company's share is recorded to balance sheet as fair value.

(b) Financial instruments extremely difficult to measure fair value are as follows and are not included in "Securities" in the above table:

	Millions	Millions of yen				
	2020	<b>2020</b> 2019				
Foreign bonds	¥ —	¥ 2	\$ <b>—</b>			
Non-listed stocks	2,964	2,891	27,235			
Total	¥ 2,964	¥ 2,893	\$27,235			

Above mentioned financial instruments where there are no available market prices and extremely difficult to measure fair value, are not subject to disclosure of fair value.

(c) The redemption schedules as of 31st March 2020 and 2019 for monetary receivables and securities with maturities are as follows:

As of 31st March 2020	Millions of yen					
	Due in 1 year or less		Due after 1 year through 5 years	Due after 5 years through 10 years	Due after 10 years	
Deposits	¥	48,900	¥ —	¥ —	¥ —	
Securities						
Available-for-sale						
securities with maturities						
Government bonds		6,200	3,600	_	_	
Municipal bonds		435	_	_	_	
Corporate bonds		17,600	68,219	5,506	4,900	
Foreign securities		26,714	107,105	52,642	70,040	
Total	¥	99,850	¥ 178,925	¥ 58,149	¥ 74,940	

		Tho	usands of U.S	. dc	llars (Note	1(2))
	D	ue in 1 year or less	Due after Due after 1 year through 5 years through 5 years 10 years			Due after 10 years
Deposits	\$	449,324	\$ —	\$	_	\$ —
Securities						
Available-for-sale						
securities with maturities	S					
Government bonds		56,969	33,079		_	_
Municipal bonds		3,997	_		_	_
Corporate bonds		161,720	626,840		50,592	45,024
Foreign securities		245,465	984,149		483,708	643,572
Total	\$	917,485	\$1,644,077	\$	534,310	\$ 688,596

As of 31st March 2019	Millions of yen							
	Due in 1 year or less			Due after 1 year through 5 years		Due after 5 years through 10 years		Due after 10 years
Deposits	¥	25,288	¥	_	¥	_	¥	_
Securities								
Available-for-sale								
securities with maturities								
Government bonds		6,100		9,800		_		_
Municipal bonds		900		443		_		_
Corporate bonds		22,546		62,352		6,332		3,200
Foreign securities		19,659		102,361		66,730		64,953
Total	¥	74,495	¥	174,957	¥	73,063	¥	68,153

## 11. Investments in Securities

(1) Information regarding trading securities as of 31st March 2020 and 2019 is as follows:

	Millions	of yen	Thousands of U.S. dollars (Note 1(2))
	2020	2019	2020
Net unrealized gains (losses) recognized for the fiscal year	¥978	¥—	\$8,986

- (2) There are no held-to-maturity securities.
- Information regarding available-for-sale securities with fair value as of 31st March 2020 and 2019 is as follows:

As of 31st March 2020	Millions of yen				
	Carrying amount	Unrealized gain (loss)			
Securities for which carrying amount	exceeds their	cost			
Government, municipal and					
corporate bonds	¥ 38,064	¥ 37,780	¥ 284		
Stocks	72,147	15,887	56,260		
Foreign securities	174,263	167,108	7,154		
Others	5,311	5,044	266		
Subtotal	289,787	225,821	63,966		
Securities for which carrying amount	does not exce	eed their cost			
Government, municipal and					
corporate bonds	72,797	73,182	(385)		
Stocks	2,752	3,216	(464)		
Foreign securities	111,925	115,263	(3,338)		
Others	12,688	13,064	(375)		
Subtotal	200,164	204,728	(4,564)		
Total	¥489,952	¥430.550	¥ 59,402		

	Thousands of U.S. dollars (Note 1(2))					
	Carrying amount	Cost	Unrealized gain (loss)			
Securities for which carrying amount	exceeds their	r cost				
Government, municipal and						
corporate bonds	\$ 349,756	\$ 347,146	\$ 2,609			
Stocks	662,933	145,979	516,953			
Foreign securities	1,601,240	1,535,495	65,735			
Others	48,800	46,347	2,444			
Subtotal	2,662,749	2,074,988	587,760			
Securities for which carrying amount	does not exc	ceed their cost				
Government, municipal and						
corporate bonds	668,905	672,443	(3,537)			
Stocks	25,287	29,550	(4,263)			
Foreign securities	1,028,438	1,059,110	(30,671)			
Others	116,585	120,040	(3,445)			
Subtotal	1,839,235	1,881,172	(41,936)			
Total	\$4,501,993	\$3,956,170	\$ 545,823			

- \*Available-for-sale securities which are extremely difficult to measure fair value are not included in the above table.
- \*\*Commercial papers classified as "Monetary receivables bought" in the consolidated balance sheet are included in "Others" above.

As of 31st March 2019	Millions of yen					
	Carrying amount	Unrealized gain (loss)				
Securities for which carrying amount	t exceeds their cost					
Government, municipal and						
corporate bonds	¥ 95,141	¥ 94,584	¥ 557			
Stocks	89,378	17,172	72,205			
Foreign securities	147,131	134,458	12,673			
Others	3,925	3,776	148			
Subtotal	335,577	249,992	85,585			
Securities for which carrying amount	does not exc	eed their cost	:			
Government, municipal and						
corporate bonds	21,290	21,350	(59)			
Stocks	3,772	4,131	(359)			
Foreign securities	148,795	153,848	(5,052)			
Others	5,543	5,626	(83)			
Subtotal	179,402	184,957	(5,554)			
Total	¥514,980	¥434,950	¥ 80,030			

- \*Available-for-sale securities which are extremely difficult to measure fair value are not included in the above table.
- \*\*Commercial papers classified as "Monetary receivables bought" in the consolidated balance sheet are included in "Others" above.

(4) Sales of securities classified as available-for-sale and the aggregate gain and loss are as follows:

		N. C. C.				Thousands of U.S. dollars		
		Millions of yen			(Note 1(2))			
		2020	2	2019		2020		
Proceeds from sales								
Government, municipal and								
corporate bonds	¥	5,867	¥	7,058	\$	53,909		
Stocks		6,356		254		58,403		
Foreign securities		82,671		55,886		759,634		
Others		52		_		477		
Total	¥	94,947	¥	63,199	\$	872,434		
Gain on sales								
Government, municipal and								
corporate bonds	¥	32	¥	7	\$	294		
Stocks	-	4,292	-	11	_	39,437		
Foreign securities		3,624		4,272		33,299		
Others		3		7,272		27		
Total	¥	7,953	¥	4,290	\$	73,077		
iotai	_	1,500	+	4,230	Ψ	73,077		
Loss on sales								
Government, municipal and								
corporate bonds	¥	100	¥	12	\$	918		
Stocks		295		_		2,710		
Foreign securities		436		1,311		4,006		
Others		0		_		0		
Total	¥	832	¥	1,324	\$	7,644		

(5) Securities for which impairment losses are recognized For the year ended 31st March 2020, the Company recognized impairment losses regarding available-for-sale securities with fair value (Stocks) in the amount of ¥363 million (\$3,335 thousand) in the consolidated statement of

For the year ended 31st March 2019, the Company recognized impairment losses regarding available-for-sale securities with fair value (Stocks) in the amount of ¥184 million in the consolidated statement of income. Consolidated subsidiaries recognized impairment losses regarding available-for-sale securities with fair value (Foreign securities) in the amount of ¥79 million in the consolidated statement of income.

In principle, impairment losses on available-for-sale securities with fair value held by the Company are recognized when the fair value has declined by 30% or more of their book value. Impairment losses on available-for-sale securities with fair value held by consolidated subsidiaries are recognized when the fair value has declined below their book value and the decline in fair value is deemed to be other than temporary.

### 12. Money Held in Trust

(1) Money Held in Trust for Trading Purposes

	Millions	of yen	Thousands of U.S. dollars (Note 1(2))	
	2020	2019	2020	
Net unrealized gains (losses)				
recognized for the fiscal year	¥ (96)	¥ (51)	\$ (882)	

- (2) Money Held in Trust for Being Held to Maturity None
- (3) Money Held in Trust Not for Trading Purposes or Not Being Held to Maturity None.

# **13. Derivatives** None.

### 14. Retirement Benefits

(1) Outline of Retirement Benefit Plans

The Company and consolidated subsidiaries mainly have funded and unfunded defined retirement benefit plans covering substantially all employees.

For defined benefit retirement plans, the benefit based on an employee's salary and years of service are paid in the form of lump-sum payment and pension.

For lump-sum payment retirement plans which are all unfunded plans, the benefit based on an employee's salary and years of service are paid in the form of lump-sum payment.

### (2) Defined Benefit Plan

A. Changes in the retirement benefit obligations during the period

	Millions	Thousands of U.S. dollars (Note 1(2))		
	2020	2019		2020
Retirement benefit obligations				
at the beginning of the period	¥ 18,163	¥ 18,338	\$	166,893
Service cost	732	740		6,726
Interest cost	412	384		3,785
Actuarial differences	1,589	(566)		14,600
Benefit paid	(694)	(571)		(6,376)
Others	(111)	(161)		(1,019)
Retirement benefit obligations				
at the end of the period	¥ 20,092	¥ 18,163	\$	184,618

### B. Changes in the plan assets during the period

	Millions of yen				S. dollars lote 1(2))
	2020	2	019		2020
Plan assets at the beginning					
of the period	¥ 10,292	¥	9,956	\$	94,569
Expected return on plan assets	322		326		2,958
Actuarial differences	588		(479)		5,402
Employer contributions	814		1,033		7,479
Benefit paid	(578)		(475)		(5,311)
Others	(50)		(69)		(459)
Plan assets at the end of the period	¥ 11,386	¥	10,292	\$	104,621

C. Reconciliations of retirement benefit obligations and plan assets to net defined benefit liabilities and assets recognized in the consolidated balance sheet at the end of the period

	Millions of yen				U.S. dollars (Note 1(2))		
	2020		2	2019		2020	
Retirement benefit obligations							
for funded plan	¥	15,819	¥	14,741	\$	145,355	
Plan assets		(11,386)	(	(10,292)		(104,621)	
		4,432		4,448		40,724	
Retirement benefit obligations							
for unfunded plan		4,273		3,422		39,263	
Net amount of liabilities (assets) recognized							
in the consolidated balance sheet	¥	8,705	¥	7,871	\$	79,987	
Net defined benefit liabilities	¥	8,705	¥	7,871	\$	79,987	
Net amount of liabilities and assets recognized							
in the consolidated balance sheet	¥	8,705	¥	7,871	\$	79,987	

### D. Components of retirement benefit cost

		Millions	of yer	1	U.S	sands of dollars te 1(2))
	2	2020	20	)19	2	2020
Service cost	¥	732	¥	740	\$	6,726
Interest cost		412		384		3,785
Expected return on plan assets		(322)		(326)		(2,958)
Amortization of actuarial differences		132		280		1,212
Retirement benefit cost						
for defined benefit plan	¥	955	¥	1,078	\$	8,775

E. Remeasurements of defined benefit plans included in other comprehensive income

Components of remeasurements of defined benefit plans included in other comprehensive income before tax effect are as follows:

		Millions	of yen		U.S	usands of 5. dollars ote 1(2))
	2	2020	20	119	2	2020
Actuarial differences	¥	(869)	¥	367	\$	(7,984)
Others		26		43		238
Total	¥	(843)	¥	410	\$	(7,746)

F. Remeasurements of defined benefit plans included in accumulated other comprehensive income

Components of remeasurements of defined benefit plans included in accumulated other comprehensive income before tax effect are as follows:

	Millions	U.S. dollars (Note 1(2))	
	2020	2019	2020
Unrecognized actuarial differences	¥ (2,894)	¥ (2,050)	\$ (26,591)

# G. Plan assets

are as follows:

(a) Major Components of plan assets Percentages of total plan assets by major categories

	2020	2019
Bonds	24%	26%
Stocks	14	13
General accounts	58	60
Others	4	1
Total	100%	100%

(b) Determination of long-term expected rate of return The long-term expected rate of return on plan assets has been estimated based on the current and anticipated allocation to each asset class and the current and anticipated long-term rates of returns on assets held in each category.

### H. Actuarial assumptions

Major actuarial assumptions (based on weighted average) are as follows:

	2020	2019
Discount rate	Mainly 0.6%	Mainly 0.6%
Long-term expected rate of return	Mainly 1.3%	Mainly 1.4%

### 15. Deferred Tax Accounting

(1) Major Components of Net Deferred Tax Assets

					Thousands of U.S. dollars
	Millions of yen			yen	(Note 1(2))
		2020		2019	2020
Deferred tax assets					
Underwriting reserves	¥	33,791	¥	34,691	\$ 310,493
Outstanding claims		10,245		9,952	94,137
Tax loss carryforwards **		10,137		9,518	93,145
Reserve for price fluctuation		2,992		2,918	27,492
Net defined benefit liabilities		2,027		1,865	18,625
Others		1,928		2,347	17,715
Subtotal of deferred tax assets		61,122		61,294	561,628
Valuation allowance					
on tax loss carryforwards **		(4,913)		(3,065)	(45,143)
Valuation allowance					
on deductible temporary differences		(299)		(191)	(2,747)
Subtotal of Valuation allowance *		(5,213)		(3,256)	(47,900)
Total deferred tax assets		55,909		58,037	513,727
Deferred tax liabilities					
Net unrealized gains on					
available-for-sale securities		(16,285)		(21,933)	(149,637)
Others		(2,462)		(1,207)	(22,622)
Total deferred tax liabilities		(18,747)		(23,140)	(172,259)
Net deferred tax assets	¥	37,161	¥	34,896	\$ 341,459

### (Notes)

\*Valuation allowance increased by ¥1,956 million (\$17,972 thousand). The main reason of this increase is due to increase the valuation allowance related to the Company's tax loss carryforwards

\*\*Schedule by expiration of tax loss carryforwards and the corresponding deferred tax assets

As of 31st March 2	020						
			M	illions of y	en		
	Due in 1 year or less	Due after 1 year through 2 years	Due after 2 year through 3 years	Due after 3 year through 4 years	Due after 4 year through 5 years	Due after 5 years	Total
Tax loss carryforwards	¥4,263	3,104	_	_	_	2,768	¥10,137
Valuation allowance	¥3,286	1,626	_	_	_	_	¥ 4,913
Deferred tax assets	¥ 976	1,477	_	_	_	2,768	¥ 5,223
		Tho	usands of	U.S. doll	ars (Note	1(2))	
	Due in 1 year or less	Due after 1 year through 2 years	Due after 2 year through 3 years	Due after 3 year through 4 years	Due after 4 year through 5 years	Due after 5 years	Total
Tax loss carryforwards	\$39,171	28,521	_			25,434	\$93,145
Valuation allowance	\$30,193	14,940	_	_	_	_	\$45,143
Deferred tax assets	\$ 8,968	13,571				25,434	\$47,992

### (Notes)

- (a) Figures for tax loss carryforwards were the amounts multiplied by effective statutory tax rate.
- (b) For the tax loss carryforward of ¥10,137 million (\$93,145 thousand) (amounts multiplied by effective statutory tax rate), deferred tax assets of ¥5,223 million (\$47,992 thousand) were recorded. The tax loss carryforwards were determined to be recoverable as future taxable income is anticipated, and therefore valuation allowance was not recognized.

As of 31st March 2019

#### Millions of yen

	Due in 1 year or less	Due after 1 year through 2 years			4 years	Due after 5 years	Total
Tax loss carryforwards	¥—	4,267	3,104	_	_	2,145	¥9,518
Valuation allowance	¥	1,215	1,849	_	_	_	¥3,065
Deferred tax assets	¥—	3,052	1,255	_	_	2,145	¥6,453

### (Notes)

- (a) Figures for tax loss carryforwards were the amounts multiplied by effective statutory tax rate.
- (b) For the tax loss carryforward of ¥9,518 million (amount multiplied by effective statutory tax rate), deferred tax assets of ¥6,453 million were recorded. The tax loss carryforwards were determined to be recoverable as future taxable income is anticipated, and therefore valuation allowance was not recognized.
- (2) The reconciliation of the statutory income tax rate to the effective income tax rate for the years ended 31st March 2020 is as follows:

	2020
Effective statutory income tax rate of the Company	28.0%
(Adjustments)	
Valuation allowance	1,227.8
Tax rate applied to consolidated subsidiaries	422.7
Non-taxable revenue such as dividends received	(334.7)
Others	99.8
Effective income tax rate of the Company	1,443.6%

The reconciliation of the statutory income tax rate to the effective income tax rate for the year ended 31st March 2019 is not shown due to loss before income taxes.

### 16. Business Combination

The Toa 21st Century Reinsurance Co., Ltd., a wholly owned consolidated subsidiary company, acquired of all shares of CEDIMAR AG held by Alparfin AG on 14th June 2019.

At the same date, The Toa 21st Century Reinsurance Co., Ltd. conducted absorption merger, with The Toa 21st Century Reinsurance Co., Ltd. as the surviving company and CEDIMAR AG, as the dissolving company.

- (1) Overview of business combination
  - A Name and business description of acquired company Name of acquired company: CEDIMAR AG Description of business: Non-life insurance business

- B Primary reasons for business combination
  The ALCOPA Group (including Alparfin AG), which owns
  CEDIMAR AG, has decided to suspend the use of
  CEDIMAR AG, which was using as a captive to underwrite
  the insurance risk of its own group.
  Therefore, The ALCOPA Group wanted to sell it and The
  Toa 21st Century Reinsurance Co., Ltd. agreed with them
  on the acquisition of all shares of CEDIMAR AG.
- C Date of business combination 14th June, 2019
- D Legal form of business combination Acquisition of shares and Absorption-type merger
- E Name of acquired company after the business combination The Toa 21st Century Reinsurance Co., Ltd.
- F Percentage share of voting rights acquired 100%
- G Primary reasons for determination of controlling company The Toa 21st Century Reinsurance Co., Ltd. is the controlling entity, as The Toa 21st Century Reinsurance Co., Ltd. acquired 100% of the voting rights of CEDIMAR AG.
- (2) Acquisition cost and breakdown by class of consideration

	IVIIIIONS OI	CHF	
Consideration for acquisition Cash	CHF	39	
Total acquisition cost	CHF	39	

- (3) Description and amount of major acquisition-related costs Advisory fee and others CHF 0 million
- (4) Amount of gain on negative goodwill and the reason for recognizing negative goodwill
  - A Amount of gains on negative goodwill CHF 3 millions
  - B Reason for recognizing negative goodwill
    As the acquisition cost fell below the net amount of assets
    acquired and liabilities assumed, the difference was
    recognized as negative goodwill.
- (5) Amounts of assets acquired and liabilities assumed on the acquisition date and their major components

	Millions of	CHF
Total assets	CHF	45
Cash and deposits		45
Total liabilities		(3)
Accrued income taxes	CHF	(2)

### 17. Segment Information

(1) Outline of Reportable Segments

The Companies' reportable segments are components of the Companies about which separate financial information is available that is evaluated regularly by the management in deciding how to allocate resources and in assessing performance.

Our reportable segments are "The Toa Reinsurance Company, Limited (hereinafter Toa)", "The Toa Reinsurance Co. of America (TRA)", "The Toa 21st Century Reinsurance Co., Ltd (TRE)" and "Toa Re Corporate Member Limited (TRCM)".

The Companies' business is assuming reinsurance, and within the company TRA is mainly in charge of North America area, Toa, TRE and TRCM are mainly in charge of others.

(2) Measurement of Sales, Profit or Loss, Assets, Liabilities, and Other Items for Each Reportable Segment
Accounting policies of each reported segment are in a manner consistent with that in the "Principal Matters for Preparation of
Consolidated Financial Statements"

Profit or loss of each reportable segment shown in the following table represents "Net loss attributable to owners of the parent". Inter-segment revenues are measured on the basis of market transactions on arm's length terms.

As described in "Changes in Accounting Policy", ASU No.2016-01 "Recognition and Measurement of Financial Assets and Financial Liabilities." has been applied from the fiscal year ended March 31, 2020 at overseas consolidated subsidiaries that apply US GAAP. As a result, profit for the fiscal year ended March 31, 2020 of "TRA" segment increased by ¥772 million (\$7,093 thousand), compared to results calculated by the previous method.

Millions of ven

(3) Information about Sales, Profit or Loss, Assets, Liabilities, and Other Items on Each Reportable Segment

For the year ended 31st March 2020

	Millions of yen					
	Reportable segments					
	Toa	TRA	TRE	TRCM	Total	
Sales						
Sales to external customers	¥ 208,306	¥ 55,831	¥ 6,114	¥ —	¥ 270,252	
Inter-segment sales or transfers	(276)	(3,694)	5,701	_	1,730	
Total	208,029	52,137	11,815	_	271,982	
Profit or loss by reportable segments	1,466	2,593	(5,107)	(0)	(1,047)	
Assets by reportable segments	492,360	227,827	56,298	4,599	781,086	
Liabilities by reportable segments	377,898	153,004	25,002	4,583	560,488	
Other items						
Depreciation	832	68	11	_	913	
Interest and dividends income	6,651	5,115	394	_	12,162	
Interest expenses	0	_	_	_	0	
Extraordinary profit	1	_	339	_	341	
Gain on disposal of fixed assets	1	_	_	_	1	
Gain on negative goodwill	_	_	339	_	339	
Extraordinary loss	270	_	_	_	270	
Provision for reserve under the special law	264	_	_	_	264	
Income tax expense	2,751	1,050	(1,215)	0	2,586	

	Thousands of U.S. dollars (Note 1(2))  Reportable segments					
	Toa	TRA	TRE	TRCM	Total	
Sales						
Sales to external customers	\$1,914,049	\$ 513,011	\$ 56,179	<b>\$</b> —	\$ 2,483,249	
Inter-segment sales or transfers	(2,536)	(33,942)	52,384	_	15,896	
Total	1,911,504	479,068	108,563	_	2,499,145	
Profit or loss by reportable segments	13,470	23,826	(46,926)	(0)	(9,620)	
Assets by reportable segments	4,524,120	2,093,420	517,302	42,258	7,177,120	
Liabilities by reportable segments	3,472,369	1,405,899	229,734	42,111	5,150,124	
Other items						
Depreciation	7,644	624	101	_	8,389	
Interest and dividends income	61,113	46,999	3,620	_	111,752	
Interest expenses	0	_	_	_	0	
Extraordinary profit	9	_	3,114	_	3,133	
Gain on disposal of fixed assets	9	_	_	_	9	
Gain on negative goodwill	_	_	3,114	_	3,114	
Extraordinary loss	2,480	_	_	_	2,480	
Provision for reserve under the special law	2,425	_	_	_	2,425	
Income tax expense	25,277	9,648	(11,164)	0	23,761	
* Sales represent "Net premiums written".						

			Millions of yen		
	Reportable segments				
	Toa	TRA	TRE	TRCM	Total
Sales					
Sales to external customers	¥ 195,118	¥ 53,148	¥ 21	¥ —	¥ 248,288
Inter-segment sales or transfers	(166)	(4,489)	4,205	_	(450)
Total	194,952	48,658	4,227	_	247,838
Profit or loss by reportable segments	1,686	(2,727)	(6,050)	_	(7,091)
Assets by reportable segments	505,486	203,735	50,796	3,096	763,115
Liabilities by reportable segments	377,901	135,067	14,434	3,080	530,484
Other items					
Depreciation	540	87	3	_	630
Interest and dividends income	6,475	5,903	479	_	12,858
Interest expenses	0	_	_	_	0
Extraordinary profit	488	_	_	_	488
Reversal of reserve under the special law	488	_	_	_	488
Extraordinary loss	13	_	_	_	13
Loss on disposal of fixed assets	13	_	_	_	13
Income tax expense	2,877	(1,218)	(1,378)		280

<sup>\*</sup> Sales represent "Net premiums written".

(4) Reconciliations of Total Reportable Segments Amount to Amount Presented in Financial Statements and Descriptions of Reconciliations

# A. Sales

	Millions of yer	1	(Note 1(2))
	2020	2019	2020
Total of reportable segments	¥271,982	¥247,838	\$2,499,145
Elimination of inter-segment transactions	(1,730)	450	(15,896)
Sales in consolidated financial statements	¥270,252	¥248,288	\$2,483,249
* Sales represent "Net premiums written".			

# B. Profit or loss

	Millions of yen		Thousands of U.S. dollars (Note 1(2))	
	2020	2019	2020	
Total of reportable segments	¥(1,047)	¥(7,091)	\$ (9,620)	
Elimination of inter-segment transactions	(1,093)	(58)	(10,043)	
Net loss attributable to owners of the parent				
in consolidated financial statements	¥(2,141)	¥(7,150)	\$(19,672)	

# C. Assets

	Millions of yen		(Note 1(2))
	2020	2019	2020
Total of reportable segments	¥781,086	¥763,115	\$7,177,120
Elimination of inter-segment transactions	(69,396)	(69,026)	(637,655)
Total assets in consolidated financial statements	¥711,690	¥694,088	\$6,539,465

# D. Liabilities

	Millions of yen		(Note 1(2))
	2020	2019	2020
Total of reportable segments	¥560,488	¥530,484	\$5,150,124
Elimination of inter-segment transactions	(15,940)	(16,340)	(146,466)
Total liabilities in consolidated financial statements	¥544,548	¥514,144	\$5,003,657
	,	,	40,00

## E. Other items

	Millions of yen		Thousands of U.S. dollars (Note 1(2))
	2020	2019	2020
Income tax expense			
Total of reportable segments	¥2,586	¥280	\$23,761
Adjustments*	(285)	(45)	(2,618)
Amounts in consolidated financial statements	¥2,300	¥235	\$21,133

<sup>\*</sup> Adjustment represents "elimination of inter-segment transactions".

## (5) Related Information

For the year ended 31st March 2020 A. Information about revenue derived from its products or services

		Millions of yen						
	Fire	Marine	Personal Accident	Motor	General Liabilities	Life	Others	Total
Sales to external customers	¥69,009	¥11,205	¥2,641	¥35,167	¥38,585	¥90,692	¥22,950	¥270,252
			Thou	usands of U.S.	dollars (Note 1(2)	)		
	Fire	Marine	Personal Accident	Motor	General Liabilities	Life	Others	Total
Sales to external customers	\$634,099	\$102,958	\$24,267	\$323,137	\$354,543	\$833,336	\$210,879	\$2,483,249

<sup>\*</sup> Sales represent "Net premiums written".

# B. Information by geographic area

## (a) Sales

	Millions	of yen	
Japan	United States	Others	Total
¥136,357	¥69,512	¥64,382	¥270,252
	Thousands of U.S.	dollars (Note 1(2))	
Japan	United States	Others	Total

# (b) Tangible fixed assets

Japan	Others	Total
¥9,085	¥888	¥9,973
	Thousands of LLC dellars (Note 1/0))	
	Thousands of U.S. dollars (Note 1(2))	
Japan	Others	Total

## C. Information about major customers None.

For the year ended 31st March 2019

A. Information about revenue derived from its products or services

	Millions of yen							
	Fire	Marine	Personal Accident	Motor	General Liabilities	Life	Others	Total
Sales to external customers	¥64,270	¥10,035	¥2,787	¥32,229	¥32,121	¥88,027	¥18,816	¥248,288

<sup>\*</sup> Sales represent "Net premiums written".

<sup>\*\*</sup> Sales represent "Net premiums written".

### B. Information by geographic area

(a) Sales

Millions of yen

		y	
Japan	United States	Others	Total
¥136,008	¥67,555	¥44,724	¥248,288

<sup>\*</sup> Sales are classified by country based on the geographic area of customers.

## (b) Tangible fixed assets

Millio	ons of	yen

	Willions of you	
Japan	Others	Total
¥9,090	¥930	¥10,021

# C. Information about major customers None.

- (6) Information about Impairment Losses on Fixed Assets by Reportable Segments
- (7) Information about Amortization of Goodwill and Carrying Amount by Reportable Segments
- (8) Information about Gains on Negative Goodwill by Reportable Segments

For the year ended 31st March 2020

The Toa 21st Century Reinsurance Co., Ltd., a wholly owned consolidated subsidiary company, acquired of all shares of CEDIMAR AG held by Alparfin AG on 14th June 2019.

At the same date, The Toa 21st Century Reinsurance Co., Ltd. conducted absorption merger, with The Toa 21st Century Reinsurance Co., Ltd. as the surviving company and CEDIMAR AG, as the dissolving company.

As a result, the Company recognized ¥339 million (\$3,114 thousand) of negative goodwill in "TRE" segment.

For the year ended 31st March 2019 None

### 18. Related Party Transactions

There are no material transactions with related parties to report for the years ended 31st March 2020 and 2019.

### 19. Per Share Information

	Ye	'n	U.S. dollars (Note 1(2))	
	2020	2019	2020	
Net assets per share	¥1,826.00	¥1,990.80	\$16.77	
Net loss per share	(23.57)	(79.45)	(0.21)	

<sup>\*</sup> There are net loss per share and no potential common shares, therefore diluted net income per share is not described for the fiscal year ended 31st March 2020 and 2019.

 $<sup>^{\</sup>star\star\star}$  Basis for computing net income (loss) per share is as follows:

	For the year ended 31st March 2020	For the year ended 31st March 2019
Net loss attributable to owners of the parent (Millions of yen)	<b>¥(2,141)</b> ¥(7,150)	
Amounts not attributable to common shareholders (Millions of yen)	<del>_</del>	_
Net loss attributable to owners of the parent related to common shareholders (Millions of yen)	¥(2,141)	¥(7,150)
Average number of common shares outstanding for the year (Thousand shares)	<b>90,848</b> 89,995	
Major Components of Average number of common shares outstanding and equivalent	Common Stock 88,918	Common Stock 88,065
for the year (Thousand shares)	Class A Stock 1,930	Class A Stock 1,930

<sup>\*\*</sup> Sales represent "Net premiums written".

<sup>\*\*</sup> As described in "Changes in Accounting Policy", ASU No.2016-01 "Recognition and Measurement of Financial Assets and Financial Liabilities." has been applied from the fiscal year ended 31st March, 2020 at overseas consolidated subsidiaries that apply US GAAP.

As a result, net loss per share decreased by  $\pm 8.50$  (\$0.07) for the fiscal year ended 31st March 2020.

# 20. Significant Subsequent Events after Balance Sheet Date

The Company has resolved to transfer the treasury stock by third party allotment for the purpose of the capital adequacy at the general shareholders' meeting held on 26th June 2020.

The details of the resolution are as follows:

- (1) Type of the shares to be transferred Common stock
- (2) Total number of the shares to be transferred 5,000,000 shares (maximum)
- (3) Transfer price ¥770 per share (minimum) \$7.07 per share (minimum) (Note 1(2))

The Board of Directors of the Company has been delegated on the decision of specific conditions regarding this transfer.

# **Related Information to the Consolidated Financial Statements**

### 1. Detailed Information for Corporate Bonds

None.

## 2. Detailed Information for Borrowings

N/Iil	lione	van

	William of your			
	As of 1st April 2019	As of 31st March 2020	Average interest rate (%)	The term of repayment
Lease liabilities due in 1 year or less	¥ 69	¥ 93	_	_
Lease liabilities (except for those due in 1 year or less)	70	192	_	From 30th April 2021 to 28th February 2026
Total	¥139	¥286	_	_

### Thousands of U.S. dollars (Note 1(2))

· · · · · · · · · · · · · · · · · · ·				
	As of 1st April 2019	As of 31st March 2020	Average interest rate (%)	The term of repayment
Lease liabilities due in 1 year or less	\$ 634	\$ 854	_	_
Lease liabilities (except for those due in 1 year or less)	643	1,764	_	From 30th April 2021 to 28th February 2026
Total	\$1,277	\$2,627	_	_

### (Notes)

- (1) The above amount is included in "Other liabilities" in the consolidated balance sheet.
- (2) "Average interest rate" on lease liabilities is not stated above because lease liabilities in the consolidated balance sheet are recognized without deducting lease interest included in the total lease charges.
- (3) The repayment for the lease liabilities (except for those due in 1 year or less) scheduled within 5 years following the consolidated balance sheet date is as follows:

### Millions of yen

	Due after 1 year through 2 years	Due after 2 years through 3 years	Due after 3 years through 4 years	Due after 4 years through 5 years
_ease liabilities	¥74	¥60	¥44	¥9
		Thousands of U.S. dollars (N	ote 1(2))	
	Due after 1 year through 2 years	Due after 2 years through 3 years	Due after 3 years through 4 years	Due after 4 years through 5 years
			\$404	\$82

## 3. Detailed Information for Asset Retirement Obligations

None.

## About Independent Auditor

Independent auditor for the year ended 31st March 2020 was Ernst & Young ShinNihon LLC.

# **Independent Auditor's Report**

The Board of Directors
The Toa Reinsurance Company, Limited

# **Opinion**

We have audited the accompanying consolidated financial statements of The Toa Reinsurance Company, Limited and its subsidiaries (the Group), which comprise the consolidated balance sheet as at March 31, 2020, and the consolidated statements of income, comprehensive income, changes in shareholders' equity and cash flows for the year then ended and notes to the consolidated financial statements and related information to the consolidated financial statements.

In our opinion, the accompanying consolidated financial statements present fairly, in all material respects, the consolidated financial position of the Group as at March 31, 2020, and its consolidated financial performance and its consolidated cash flows for the year then ended in accordance with accounting principles generally accepted in Japan.

# **Basis for Opinion**

We conducted our audit in accordance with auditing standards generally accepted in Japan. Our responsibilities under those standards are further described in the Auditor's Responsibilities for the Audit of the Consolidated Financial Statements section of our report. We are independent of the Group in accordance with the ethical requirements that are relevant to our audit of the consolidated financial statements in Japan, and we have fulfilled our other ethical responsibilities in accordance with these requirements. We believe that the audit evidence we have obtained is sufficient and appropriate to provide a basis for our opinion.

# Responsibilities of Management, the Corporate Auditor and the Board of Corporate Auditors for the Consolidated Financial Statements

Management is responsible for the preparation and fair presentation of these consolidated financial statements in accordance with accounting principles generally accepted in Japan, and for such internal control as management determines is necessary to enable the preparation of consolidated financial statements that are free from material misstatement, whether due to fraud or error.

In preparing the consolidated financial statements, management is responsible for assessing the Group's ability to continue as a going concern and disclosing, as required by accounting principles generally accepted in Japan, matters related to going concern.

The Corporate Auditor and the Board of Corporate Auditors are responsible for overseeing the Group's financial reporting process.

# Auditor's Responsibilities for the Audit of the Consolidated Financial Statements

Our objectives are to obtain reasonable assurance about whether the consolidated financial statements as a whole are free from material misstatement, whether due to fraud or error, and to issue an auditor's report that includes our opinion. Misstatements can arise from fraud or error and are considered material if, individually or in the aggregate, they could reasonably be expected to influence the economic decisions of users taken on the basis of these consolidated financial statements.

As part of an audit in accordance with auditing standards generally accepted in Japan, we exercise professional judgment and maintain professional skepticism throughout the audit. We also:

- Identify and assess the risks of material misstatement of the consolidated financial statements, whether due to fraud or error, design and perform audit procedures responsive to those risks, and obtain audit evidence that is sufficient and appropriate to provide a basis for our opinion.
- Consider internal control relevant to the audit in order to design audit procedures that are appropriate in the circumstances for our risk assessments, while the purpose of the audit of the consolidated financial statements is not expressing an opinion on the effectiveness of the Group's internal control.
- Evaluate the appropriateness of accounting policies used and the reasonableness of accounting estimates and related disclosures made by management.
- Conclude on the appropriateness of management's use of the going concern basis of accounting and, based on the audit evidence obtained, whether a material uncertainty exists related to events or conditions that may cast significant doubt on the Group's ability to continue as a going concern. If we conclude that a material uncertainty exists, we are required to draw attention in our auditor's report to the related disclosures in the consolidated financial statements or, if such disclosures are inadequate, to modify our opinion. Our conclusions are based on the audit evidence obtained up to the date of our auditor's report. However, future events or conditions may cause the Group to cease to continue as a going concern.
- Evaluate the overall presentation, structure and content of the consolidated financial statements, including the disclosures, and whether the consolidated financial statements represent the underlying transactions and events in a manner that achieves fair presentation in accordance with accounting principles generally accepted in Japan.
- Obtain sufficient appropriate audit evidence regarding the financial information of the entities or business activities within the Group to express an opinion on the consolidated financial statements. We are responsible for the direction, supervision and performance of the group audit. We remain solely responsible for our audit opinion.

We communicate with the Corporate Auditor and the Board of Corporate Auditors regarding, among other matters, the planned scope and timing of the audit and significant audit findings, including any significant deficiencies in internal control that we identify during our audit.

### **Conflicts of Interest**

We have no interest in the Group which should be disclosed in accordance with the Certified Public Accountants Act.

## **Convenience Translation**

The U.S. dollar amounts in the accompanying consolidated financial statements with respect to the year ended March 31, 2020 are presented solely for convenience. Our audit also included the translation of Japanese yen amounts into U.S. dollar amounts and, in our opinion, such translation has been made on the basis described in Note 1(2) to the consolidated financial statements.

Ernst & Young ShinNihon LLC Tokyo Japan

June 26, 2020

Yuji Ozawa

Designated Engagement Partner

小澤裕治

Certified Public Accountant

Norio Hashiba

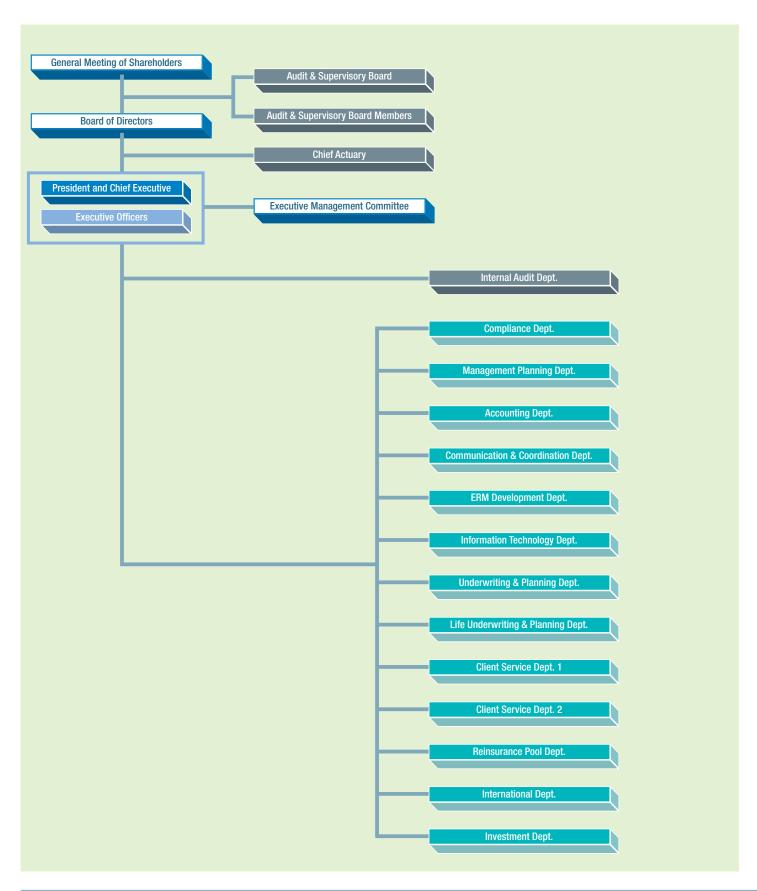
Designated Engagement Partner

泅紧则失

Certified Public Accountant

# **Organization**

The Toa Reinsurance Company, Limited As of 26th June 2020



# **Board of Directors**

The Toa Reinsurance Company, Limited As of 26th June 2020

# **Corporate Data**

The Toa Reinsurance Company, Limited As of 31st March 2020

# PRESIDENT AND CHIEF EXECUTIVE

Masaaki Matsunaga

## **MANAGING DIRECTORS**

Hironori Mishina Kazuhito Oura Hiroshi Nagashima

### **DIRECTORS**

Yukihiro Hirahara Koji Watanabe Takeshi Shibata Makoto Murato Koji Iwai Hiroshi Tamiya

# **AUDIT & SUPERVISORY BOARD MEMBERS**

Yutaka Okazaki Tsuneyuki Takahashi Shoichi Kobayashi Ryuta Nakajima

## **HEAD OFFICE**

6-5, Kanda-Surugadai 3-chome, Chiyoda-ku, Tokyo 101-8703, Japan Telephone: +81-3-3253-3171 Facsimile: +81-3-3253-1208 URL: https://www.toare.co.jp

# **DATE ESTABLISHED**

15th October 1940

# **NUMBER OF SHARES BY TYPE**

(COMMON) (CLASS A)
Authorized: 370,000,000 30,000,000
Issued: 98,070,000 1,930,000

## **PAID-IN CAPITAL**

¥ 5.000 million

## **TOTAL ASSETS**

¥ 492,360 million

# **NUMBER OF EMPLOYEES**

335

# **LINES OF BUSINESS**

Reinsurance of the following:

Fire Insurance

Marine Insurance

Transit Insurance

Personal Accident Insurance

Voluntary Automobile Insurance

Compulsory Automobile Liability Insurance

General Liability Insurance

Shipowners' Liability Insurance for Passengers' Personal Accident

Workers' Accident Compensation Liability Insurance

Aviation Insurance

Credit Insurance

Guarantee Insurance (including Surety Bond)

Glass Insurance

Machinery Insurance

Contractors' All Risks Insurance

Atomic Energy Insurance

Movables Comprehensive Insurance

Theft Insurance

Windstorm and Flood Insurance

Boiler and Turbo-Set Insurance

Livestock Insurance

Miscellaneous Pecuniary Loss Insurance

Life Insurance

Pet Insurance



